

A diversified and growing global intermediate gold and silver producer

CORPORATE PRESENTATION
October 2022

NYSE: FSM | TSX: FVI



## **CAUTIONARY STATEMENT ON FORWARD LOOKING STATEMENTS**



This corporate presentation contains forward looking statements which constitute "forward-looking information" within the meaning of applicable Canadian securities legislation and "forward looking statements" within the meaning of the "safe harbor" provisions of the United States Private Securities Litigation Reform Act of 1995 (collectively, "Forward-looking Statements"). All statements included herein, other than statements of historical fact, are Forward-looking Statements and are subject to a variety of known and unknown risks and uncertainties which could cause actual events or results to differ materially from those reflected in the Forward-looking Statements.

The Forward-looking Statements in this corporate presentation include, without limitation, statements about the Company's business strategy, outlook and plans; Fortuna's 2022 annual guidance, including expectations regarding the Company's production, cash costs and all-in sustaining costs (on a consolidated and on a segment basis); forecast metal production, mineral reserves, mineral resources, metal grades, recoveries, forecast total cash costs and all-in sustaining costs; the timing and extent of capital expenditures and exploration and drilling spending, as well as the expected benefits thereof; statements regarding the Company's plans for the construction of an open pit mine at the Séguéla project in Cote d'Ivoire, including related development activities, approvals and funding in connection therewith, the economics for the construction of the mine at the Séguéla project as set out in the feasibility study, the estimated construction capital expenditures for the Séguéla project, the timelines and schedules for the construction and production of gold at the project; estimated reserves, production, costs and valuation metrics provided in respect of the Séguéla project; the potential impact of the COVID-19 pandemic on the Company's business, operations and financial condition, including the Company's ability to operate or continue to operating at its sites; risks and challenges relating to potential future restrictions imposed in response to the COVID-19 pandemic that may impact the Company's operations; the ability of the Company to continue with its current operations, or to maintain its operations should additional changes not presently anticipated with the COVID-19 pandemic occur; increase in costs related to COVID-19; the Company's liquidity and debt levels. future plans and objectives based on forecasts of future operational or financial results; the estimates of expected or anticipated economic returns from the Company's mining operations including future sales of metals, concentrate or other products produced by the Company; uncertainties related to new mining operations such as the Lindero Mine and development projects such as the Séguéla project, including the possibility that actual capital and operating costs and economic returns will differ significantly from those estimated for such projects prior to production; anticipated approvals and other matters.

Often, but not always, these Forward-looking Statements can be identified by the use of words such as "estimated", "potential", "open", "future", "assumed", "scheduled", "anticipated", "projected", "used", "detailed", "has been", "gain", "planned", "reflecting", "will", "containing", "remaining", "expected", "to be", or statements that events, "could" or "should" occur or be achieved and similar expressions, including negative variations.

The forward-looking statements in this corporate presentation also include financial outdooks and other forward-looking metrics relating to Fortuna and its business, including references to financial and business prospects and future results of operations, including production, and cost guidance, anticipated future financial performance and anticipated production, costs and other metrics provided in respect of the Séguéia project. Such information, which may be considered future oriented financial information or financial outdooks within the meaning of applicable Canadian securities legislation (collectively, "FOFI"), has been approved by management of the Company and is based on assumptions which management believes were reasonable on the date such FOFI was prepared, having regard to the industry, business, financial conditions, plans and prospects of Fortuna and its business and properties. These projections are provided to describe the prospective performance of the Company's business and operations. Nevertheless, readers are cautioned that such information is highly subjective and should not be relied on as necessarily indicative of future results and that actual results may differ significantly from such projections. FOFI constitutes forward-looking statements and is subject to the same assumptions, uncertainties, risk factors and qualifications as set forth below.

Forward-looking Statements involve known and unknown risks, uncertainties and other factors which may cause the actual results, performance or achievements of the Company to be materially different from any results, performance or achievements expressed or implied by the Forward-looking Statements. Such uncertainties and factors include, among others, changes in general economic conditions and financial markets; uncertainties related to new mining operations such as the Lindero Mine and development projects such as the Séguéla project including the possibility that actual capital and operating costs and economic returns will differ significantly from those estimated for such projects prior to production; risks relating to a global pandemic, including the COVID-19 pandemic, as well as risks associated with war and other geo-political hostilities such as the Ukrainian -Russian conflict, any of which could continue to cause a disruption in global economic activity and impact the Company's business, operations, financial condition and share price; uncertainty of production, development plans and cost estimates for the Company's mines; the ability of the Company to successfully challenge SEMARNAT's notice which states that the extension to the term of the San Jose environmental impact authorization contained a typographical error and to reconfirm the 12-year extension period for the San Jose EIA granted by SEMARNAT; adverse changes in prices for gold, silver and other metals; technological and operational hazards in Fortuna's mining and mine development activities; market risks related to the sale of the Company's doré, concentrates and metals; future development risks, risks inherent in mineral exploration and project development and infrastructure; uncertainties inherent in the estimation of mineral reserves, mineral resources, and metal recoveries; the Company's ability to replace mineral reserves; changes to current estimates of mineral reserves and resources; changes to production estimates; the Company's ability to obtain adequate financing on acceptable terms for further exploration and development programs, acquisitions and opportunities; the risks associated with the completion of the Roxgold Acquisition, including the ability of the Company to successfully consolidate functions, integrate operations, procedures and personnel; fluctuations in currencies and exchange rates, rising rate of inflation; the imposition or extension of capital controls in countries in which

the Company operates; governmental and other approvals; recoverability of value added tax and significant delays in the Company's collection process; claims and legal proceedings, including adverse rulings in litigation against the Company; political or social unrest or instability in countries where Fortuna is active; labor relations issues; governmental and regulatory requirements and actions by governmental authorities, including changes in government policy, government ownership requirements, adverse changes in environmental, tax and other laws or regulations and the interpretation thereof; environmental meters including obtaining or renewing environmental permits and potential liability claims; as well as those factors discussed under "Risk Factors" in the Company's Annual Information Form dated March 30, 2022 and filed on SEDAR at www.sedar.com. Although the Company has attempted to identify important factors that could cause actual actions, events or results to differ materially from those described in Forward-looking Statements, there may be other factors that cause actions, events or results to differ from those anticipated, estimated or intended.

Forward-looking Statements contained herein are based on the assumptions, beliefs, expectations and opinions of management, including but not limited to expectations regarding the duration and impacts of the COWID-19 pandemic and other peoplotical uncertainties on the Company's production, workforce, business, operations and financial conditions; mine production costs; expected trends in mineral prices and currency exchange rates; the accuracy of the Company's current mineral resource and reserve estimates; the ability to successfully integrate the operations of Roxgold into the operations of the Company; that all required approvals, titles, licenses and permits will be obtained on acceptable terms, including that the Company will successfully challenge the alleged typographical error in the December 2021 extension to the San Jose ElA and will reconfirm the 12-year extension

## FINANCIAL INFORMATION

All references to dollar amounts in this corporate presentation are expressed in United States dollars unless otherwise indicated.

#### NON-IFRS FINANCIAL MEASURES

Fortune's condensed interim consolidated financial statements for the three months ended June 30, 2022 and 2021 (the "02 2022 Financial Statements") which are referred to in this corporate presentation have been prepared in accordance with International Financial Reporting Standards ("IFRS"), as issued by the International Accounting Standards Board. However, this corporate presentation includes certain financial measures and ratios that are not defined under IFRS and are not disclosed in the Q2 2022 Financial Statements, including but not limited to: adjusted net income, adjusted EBITDA, adjusted EBITDA margin, total net debt, total net debt to EBITDA ratio, cash cost per tonne of processed ore; cash cost per ounce of gold sold; all in sustaining costs ("AISC") per payable ounce of gold sold; and AISC per payable ounce of silver equivalent sold.

These non-IFRS financial measures and non-IFRS ratios are widely reported in the mining industry as benchmarks for performance and are used by management to monitor and evaluate the Company's operating performance and ability to generate cash. The Company believes that, in addition to financial measures and ratios prepared in accordance with IFRS, certain investors use these non-IFRS financial measures and ratios to evaluate the Company's performance. However, the measures do not have a standardized meaning under IFRS and may not be comparable to similar financial measures disclosed by other companies. Accordingly, non-IFRS financial measures and non-IFRS ratios should not be considered in isolation or as a substitute for measures and ratios of the Company's performance prepared in accordance with IFRS.

Except as otherwise described below, the Company has calculated these non-IFRS financial measures and non-IFRS ratios consistently for all periods presented.

To facilitate a better understanding of these measures and ratios as calculated by the Company, descriptions are provided below. In addition, see "Non-IRRS Financial Measures" in the Company's management's discussion and analysis for the three months and six months ended June 30, 2022 ("Q2 2022 MD&A"), which section is incorporated by reference in this corporate presentation, for additional information regarding each non-IFRS financial measure and non-IFRS ratio disclosed in this corporate presentation, including an explanation of their composition; an explanation of how such measures and ratios provide useful information to an investor and the additional purposes, if any, which management of Fortura uses such measures and ratios; and a qualitative reconciliation of each non-IFRS financial measure to the most directly comparable financial measure that is disclosed in the Company's Q2 2022 Financial Statements. The Q2 2022 Financial Statements and the Q2 2022 MD&A may be accessed on SEDAR at <a href="https://www.sedar.com">www.sedar.com</a> under the Company's portion for Fortuna Silver Mines Inc.



## **FINANCIAL INFORMATION (continued)**

#### NON-IFRS FINANCIAL MEASURES (continued)

The most directly comparable IFRS financial measures and results from the three months ended June 30, 2022 are below:

Non-IFRS Measure	Most Directly Comparable IFRS Measure	Three Months Ended June 30, 2022 (unaudited)	Six Months Ended June 30, 2022 (unaudited)
Free cash flow from operations	Net cash provided by operating activities	\$47.4 million	\$80.0 million
Adjusted EBITDA	Net income	\$1.7 million	\$28.7 million
Adjusted net income	Net income	\$1.7 million	\$28.7 million
AISC	Cost of sales	\$135.3 million	\$254.2 million

Please see the description below of non-IFRS ratios not included in the Q2 2022 MD&A

#### Adjusted EBITDA Margin

Adjusted EBITDA margin is a non-IFRS measure which is calculated as Adjusted EBITDA divided over Sales.

Management believes that Adjusted EBITDA margin provides valuable information as an indicator of the Company's ability to generate operating cash flow to fund working capital needs, service debt obligations and fund capital expenditures. Adjusted EBITDA margin is also a common metric that provides additional information used by investors and analysts for valuation purposes based on an observed or inferred relationship between Adjusted EBITDA margin and market value. Adjusted EBITDA margin is not meant to be a substitute for other subtotals or totals presented in accordance with IFRS measures. Use that rather should be evaluated in conjunction with IFRS measures.

The following table presents a reconciliation of Adjusted EBITDA margin from Sales, the most directly comparable IFRS measure, for the three months ended June 30, 2022 compared to June 30, 2021:

(Expressed in \$ millions except Adjusted EBITDA margin)

As at	June 30, 2022	June 30, 2021
Sales	167.9	120.5
Adjusted EBITDA	57.9	54.9
Adjusted EBITDA margin (Adjusted EBITDA as a percentage of Sales)	34%	46%

The following table presents a reconciliation of Adjusted EBITDA margin from Sales, the most directly comparable IFRS measure, for the six months ended June 30, 2022 compared to June 30, 2021:

(Expressed in \$ millions except Adjusted ERITDA margin)

(Expressed in a millions except Adjusted EDITEA margin)		
As at	June 30, 2022	June 30, 2021
Sales	350.2	238.3
Adjusted EBITDA	138.1	115.7
Adjusted EBITDA margin (Adjusted EBITDA as a percentage of Sales)	39%	49%

## **TECHNICAL INFORMATION**

Except as otherwise set out herein, the scientific and technical information contained in this presentation relating to: the Caylloma, San Jose and Lindero mines has been reviewed and approved by Eric N. Chapman, P.Geo, M.Sc., Senior Vice-President of Technical Services for the Company, a qualified person under National Instrument 43-101 – Standards of Disclosure for Mineral Projects ("NI 43-101"), and for each of the Yaramoko Mine, and the Séguéla Project has been reviewed and approved by Paul Criddle, F.AuslMM, Chief Operating Officer - West Africa for the Company, a qualified person under NI 43-101. The qualified persons have verified the information disclosed herein and the underlying data and are not aware of any significant risks and uncertainties that could be expected to affect the reliability or confidence in the information discussed herein. Paul Weedon, Senior Vice President of Exploration for the Company, is a Qualified Person as defined by National Instrument 43-101. Standards of Disclosure for Mineral Projects, being a member of the Australiain Instrute for Geoscientists (Membership #6001). Mr. Weedon has reviewed and approved the exploration and scientific information contained in this corporate presentation for Séguéla Project and the Boussoura Project. Mr. Weedon has verified the data disclosed, and the sampling, analytical and test data underlying the information or opinions contained herein by reviewing geochemical and geological databases and reviewing diamond drill core. There were no limitations to the verification process.

# CAUTIONARY NOTE TO UNITED STATES INVESTORS CONCERNING ESTIMATES OF RESERVES AND RESOURCES

Reserve and resource estimates included in this corporate presentation have been prepared in accordance with National Instrument 43-101. Standards of Disclosure for Mineral Projects ("NI 43-101") and the Canadian Institute of Mining, Metallurgy, and Petroleum Definition Standards on Mineral Resources and Mineral Reserves. NI 43-101 is a rule developed by the Canadian Securities Administrators that establishes standards for public disclosure by a Canadian company of scientific and technical information concerning mineral projects. Unless otherwise indicated, all mineral reserve and mineral resource estimates contained in the technical disclosure have been prepared in accordance with NI 43-101 and the Canadian Institute of Mining, Metallurgy and Petroleum Definition Standards on Mineral Resources and Reserves.

Canadian standards, including NI 43:101, differ significantly from the requirements of the Securities and Exchange Commission, and mineral reserve and resource information included on this website may not be comparable to similar information disclosed by U.S. companies.

### **ANALYST CONSENSUS FORECASTS**

This corporate presentation contains information summarizing consolidated analyst consensus forecasts sourced from S&P Global as at September 28, 2022. This information is intended to provide an "order of magnitude" indication for comparison purposes only, and is not intended to be, and should not be treated as, a forecast, estimate or guidance made, adopted, confirmed or endorsed by Fortuna.

## **INTEGRATION OF ROXGOLD INC. ("Roxgold")**

On July 2, 2021, the Company completed the business combination with Roxgold, whereby the Company acquired all of the issued and outstanding shares of Roxgold (the "Transaction"). Roxgold was a publicly traded precious metals mining company which owned the Yaramoko Mine in Burkina Faso, the Séguéla Project an advanced development project in Cotto D'Ivoire, the Boussoura advanced exploration project in Burkina Faso and a portfolio of exploration assets in West Africa. The Company now operates four producing mines as a result of the Transaction. All production, operating and financial results of the Yaramoko Mine (including cash costs and AISC) and included in the Company's consolidated financial results, reflect only the results from July 2, 2021 onwards.

## **FORTUNA'S STRENGTHS**



## **Growth-oriented asset portfolio in two premier mining regions**

We operate productive and efficient mines that generate stakeholder value

Committed to partnering with communities and governments to ensure that our operations are catalysts for sustainable development

Arizaro gold Project, Lindero Mine, Argentina



## Highly experienced leadership driving sustainable growth

Management team with track record of value creation in West Africa and Latin America



## Diversified, complementary asset portfolio

Four operating mines and a fifth mine under construction

2022E Au Eq<sup>1</sup> guidance<sup>2</sup> of between 369 and 420 koz



### Attractive near-term free cash flow

Fully funded 2022 development and exploration pipeline

H1 2022 Adjusted Net Income<sup>3,5</sup> of \$35.4 M, Adjusted EBITDA<sup>3,5</sup> of \$138.1 M and adjusted EBITDA margin<sup>4,5</sup> of 39%



## Stakeholder focused ESG strategy

Identified ESG factors with greatest potential to create value for stakeholders

- 1. Au Eq includes gold, silver, lead and zinc and is calculated using the following metal prices: \$1,700/oz Au, \$22/oz Ag, \$2,100/t Pb and \$2,700/t Zn or Au:Ag = 1:77.27, Au:Pb = 1:0.81, Au:Zn = 1:0.63
- 2. Refer to Fortuna news release dated January 18, 2022, "Fortuna reports 2021 full year record production of 305,859 gold equivalent ounces and issues 2022 annual guidance"
- 3. Refer to Fortuna news release dated August 10, 2022, "Fortuna reports results for the second quarter of 2022"
- 4. Refer to page 11 of Fortuna's MD&A for For the three and six months ended June 30, 2022
- 5. These are non-IFRS measures | Refer to slides 2 and 3 for more information on non-IFRS measures

## **DELIVERING GLOBAL GROWTH**



2022E production guidance<sup>2</sup> of 244 to 280 koz Au + 6.2 to 6.9 Moz Ag or 369 to 420 koz Au Eq<sup>1</sup>

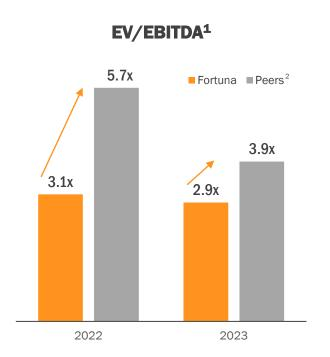


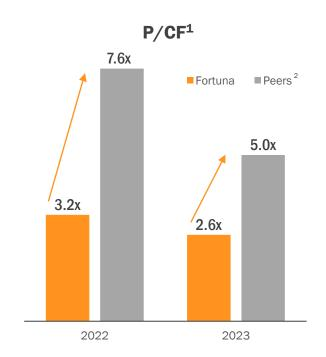
- 1. Au Eq includes gold, silver, lead and zinc and is calculated using the following metal prices: \$1,700/oz Au, \$22/oz Ag, \$2,100/t Pb and \$2,700/t Zn or Au:Ag = 1:77.27, Au:Pb = 1:0.81, Au:Zn = 1:0.63
- 2. Refer to Fortuna news release dated January 18, 2022, "Fortuna reports 2021 full year record production of 305,859 gold equivalent ounces and issues 2022 annual guidance"; Au Eq in news release calculated using gold to silver ratio of 1 to 76 and does not include lead or zinc
- 3. Refer to Fortuna news release dated September 29, 2021, "Fortuna announces positive construction decision for its Séguéla gold Project in Côte d'Ivoire"
- 4. Refer to the NI 43-101 Technical Report, Séguéla Project, Feasibility Study, effective date: May 26, 2021
- 5. Watch Fortuna's Corporate video

## **VALUE UPSIDE RELATIVE TO PEERS<sup>2</sup>**



## Recent strategic initiatives position Fortuna well to unlock value for stakeholders





<sup>1.</sup> Source: S&P Global | Consensus street estimates as of September 28, 2022 after market close; refer to slide 3 | EV: Enterprise Value, EBITDA: Earnings Before Interest, Taxes, Depreciation and Amortization, P: Price and CF: Cash flow

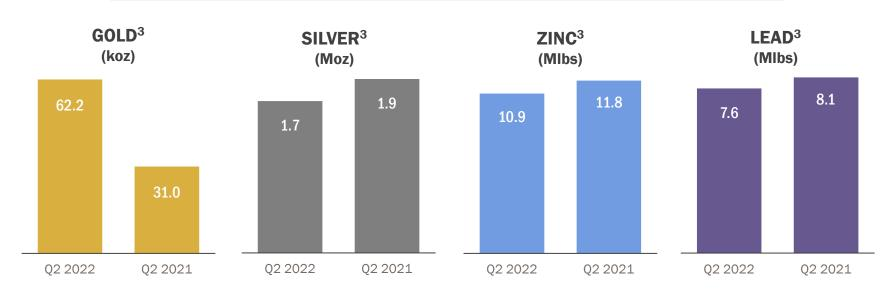
<sup>2.</sup> Peers: Coeur Mining Inc., Alamos Gold Inc., Dundee Precious Metals Inc., Lundin Gold Inc., SSR Mining Inc., First Majestic Silver Corp., Centerra Gold Inc., Hecla Mining Company, Eldorado Gold Corp., New Gold Inc., IAMGOLD Corp., B2Gold Corp., Equinox Gold Corp., Wesdome Gold Mines Ltd., Yamana Gold Inc., Oceana Gold Corp., Hudbay Minerals Inc., Pan American Silver Corp.

## **Q2 2022 CONSOLIDATED PRODUCTION**



All mines on track to achieve annual guidance range<sup>1</sup>





<sup>1.</sup> Refer to Fortuna news release dated January 18, 2022, "Fortuna reports 2021 full year record production of 305,859 gold equivalent ounces and issues 2022 annual guidance"

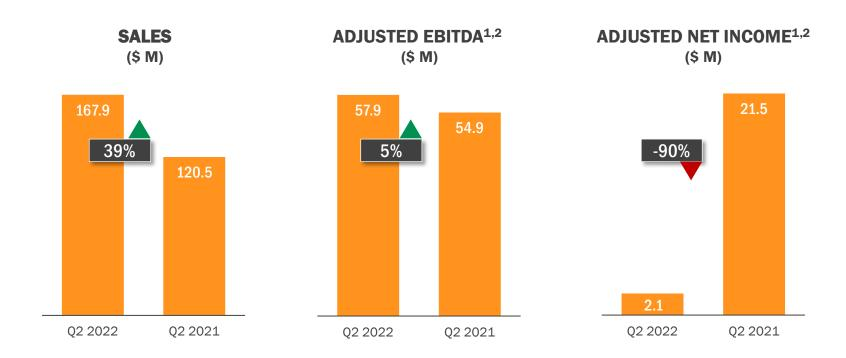
<sup>2.</sup> Au Eq includes gold, silver, lead and zinc and is calculated using the following metal prices: \$1,869/oz Au, \$22.62/oz Ag, \$2,240/t Pb and \$3,948/t Zn or Au:Ag = 1:82.65, Au:Pb = 1:0.83, Au:Zn = 1:0.47

<sup>3.</sup> Refer to Fortuna news release dated July 11, 2022, "Fortuna reports solid production of 96,712 gold equivalent ounces for the second quarter of 2022"

# **Q2 2022 CONSOLIDATED FINANCIAL HIGHLIGHTS**



Adjusted EBITDA margin<sup>1,2</sup> of 34%



<sup>1.</sup> Refer to Fortuna news release dated August 10, 2022, "Fortuna reports results for the second quarter of 2022"

<sup>2.</sup> These are non-IFRS measures | Refer to slides 2 and 3 for more information on non-IFRS measures

## **H1 2022 CONSOLIDATED PRODUCTION vs 2022E GUIDANCE**



2022E gold equivalent production guidance<sup>1</sup> of 369,000 to 420,000 ounces, including lead and zinc by-products

H1 2022 **GOLD** PRODUCTION

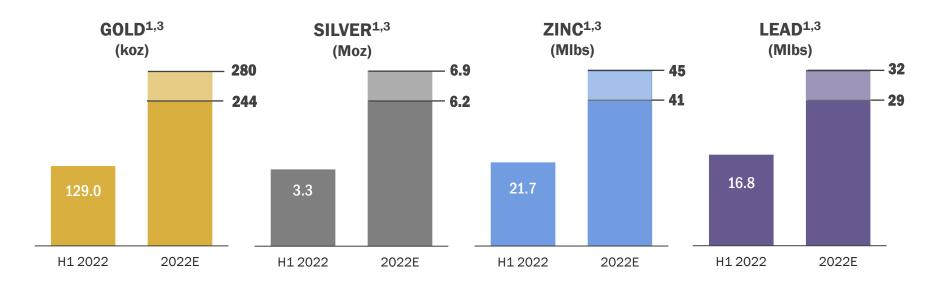
H1 2022 **SILVER** PRODUCTION

**129.0** koz

**3.3 Moz** 

or

**199.8** koz Au Eq<sup>2,3</sup>



<sup>1.</sup> Refer to Fortuna news release dated January 18, 2022, "Fortuna reports 2021 full year record production of 305,859 gold equivalent ounces and issues 2022 annual guidance"

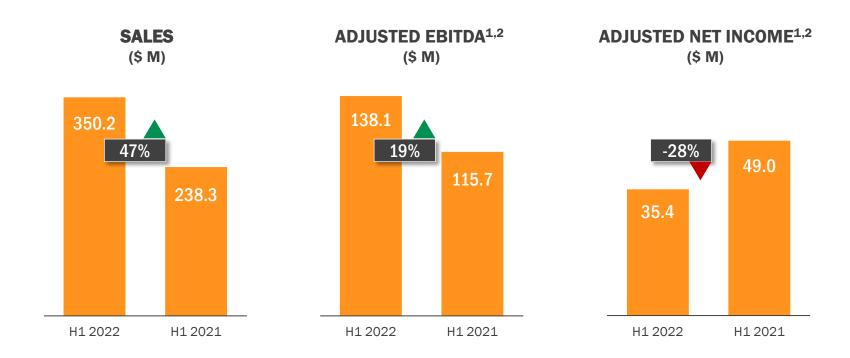
<sup>2.</sup> Refer to news release dated April 11, 2022, "Fortuna reports production of 103,098 gold equivalent ounces for the first quarter of 2022"

<sup>3.</sup> Refer to Fortuna news release dated July 11, 2022, "Fortuna reports solid production of 96,712 gold equivalent ounces for the second quarter of 2022"

## **H1 2022 CONSOLIDATED FINANCIAL HIGHLIGHTS**



Adjusted EBITDA margin<sup>1,2</sup> of 39%



<sup>1.</sup> Refer to page 11 of Fortuna's MD&A for For the three and six months ended June 30, 2022

<sup>2.</sup> These are non-IFRS measures | Refer to slides 2 and 3 for more information on non-IFRS measures

## **ASSET PORTFOLIO POST ROXGOLD ACQUISITION**



Robust exploration and development pipeline supported by existing production



- 1. Refer to Fortuna news release dated January 18, 2022, "Fortuna reports 2021 full year record production of 305,859 gold equivalent ounces and issues 2022 annual guidance"
- 2. Refer to Fortuna news release dated September 29, 2021, "Fortuna announces positive construction decision for its Séguéla gold Project in Côte d'Ivoire"
- 3. Refer to the NI 43-101 Technical Report, Séguéla Project, Feasibility Study, effective date: May 26, 2021

# **LINDERO MINE, ARGENTINA**

## On target to achieve annual guidance range

- H1 2022 gold production<sup>4</sup> of 59,084 ounces
- H1 AISC<sup>3,5</sup> of \$1,096/oz Au
- H1 2022 gold realized price<sup>5</sup> of \$1,879/oz
- 2022E capital investments<sup>2</sup> of \$26.3 million, including:
  - \$17.7 million for sustaining capital
  - \$7.3 million of capitalized stripping
  - \$1.3 million for Brownfields exploration
- All processing areas performing according to plan



Reserves¹: 88.6 Mt @ 0.57 g/t Au containing 1.61 Moz Au		
	2021 <sup>2</sup>	2022E <sup>2</sup>
LOM <sup>1</sup>		13 years
Ore placed on pad (Mt)	6.5	6.2
Gold Production (koz)	104.16	115 - 127
AISC3 (\$/oz Au)	\$1,116	\$900 - \$1,100





#### Notes

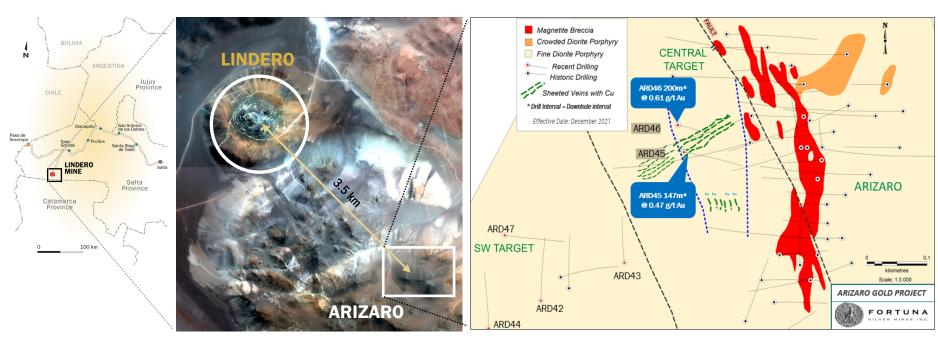
- 1. Refer to slide 45 for Mineral Reserves and Mineral Resources
- 2. Refer to Fortuna news release dated January 18, 2022, "Fortuna reports 2021 full year record production of 305,859 gold equivalent ounces and issues 2022 annual guidance"
- 3. This a non-IFRS measure | Refer to slides 2 and 3 for more information on non-IFRS measures, and to review AISC for the three and six months ended June 30, 2022
- 4. Refer to Fortuna news release dated July 11, 2022, "Fortuna reports solid production of 96,712 gold equivalent ounces for the second quarter of 2022"
- 5. Refer to Fortuna news release dated August 10, 2022, "Fortuna reports results for the second quarter of 2022"

6. Watch the Lindero Mine video

# **LINDERO MINE, ARGENTINA**



## **Arizaro Target**<sup>1</sup>: Potential to contribute to Lindero's future production



Explore possible western extension of known Au-Cu porphyry mineralization (red) identified in previous diamond drill holes

## **SAN JOSE MINE, MEXICO**



## Steady performer; on target to meet upper range of annual guidance

- H1 2022 silver production<sup>4</sup> of 2,743,526 ounces
- H1 2022 gold production<sup>4</sup> of 16,534 ounces
- H1 2022 AISC<sup>3,5</sup> of \$15.36/oz Ag Eq
- H1 2022 realized prices<sup>5</sup> of \$23.39/oz Ag and \$1,881/oz Au
- 2022E capital investments<sup>2</sup> of \$20.8 million, including:
  - \$13.4 million for sustaining capital
  - \$7.4 million for Brownfields exploration

# Reserves<sup>1</sup>: 3.0 Mt @ 180 g/t Ag & 1.17 g/t Au containing 17.3 Moz Ag & 113 koz Au

2021 <sup>2</sup>	2022E <sup>2</sup>
	3 years
1.04	1.06
2,964	3,000
6.43	5.2 - 5.8
39.41	32 - 36
\$14.38	\$13.7 - \$16.1
	1.04 2,964 6.43 39.41





#### Notor

- 1. Refer to slide 46 for Mineral Reserves and Mineral Resources
- 2. Refer to Fortuna news release dated January 18, 2022, "Fortuna reports 2021 full year record production of 305,859 gold equivalent ounces and issues 2022 annual guidance"
- 3. This a non-IFRS measure | Refer to slides 2 and 3 for more information on non-IFRS measures, and to review AISC for the three and six months ended June 30, 2022
- 4. Refer to Fortuna news release dated July 11, 2022, "Fortuna reports solid production of 96,712 gold equivalent ounces for the second quarter of 2022"
- 5. Refer to Fortuna news release dated August 10, 2022, "Fortuna reports results for the second quarter of 2022"

6. Watch the <u>San Jose Mine video</u>

## **SAN JOSE MINE, MEXICO**



## Potential for discovery and expansion

### San Jose Mine

- Explore the shallow and deep continuations of the high-grade Trinidad mineralized system to the north and south
- · Test potential for additional resources in the sub-parallel Victoria mineralized zone (VMZ)



### San Jose East

Grassroots fieldwork to define potential of epithermal veins



### San Jeronimo Taviche – Higo Blanco<sup>1</sup>

- Exploration of a 15-kilometer long, NW-trending mineralized corridor containing surface Au-Ag mineralization associated with rhyolite domes
- Historic mining at San Jeronimo Taviche (northwest end)
- Mineralized epithermal veins/mantos at Higo Blanco (southeast end)



### La Chigalla

Grassroots fieldwork to evaluate intrusive body with widespread, strong acid sulfate, and argillic alteration between two regional structures



#### Güilá

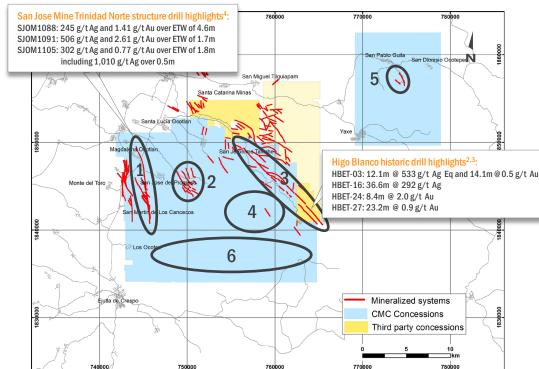
 Ag-dominant epithermal veins, 1,700 meters combined strike length, never drilled



### Far South

Follow-up stream sediment Au anomalies

- 1. Under option agreement; refer to news releases of Gold79 Mines Inc. (formerly Aura Resources Inc.) dated January 18, June 16 and July 19, 2010 for historic drill results for Higo Blanco
- 2. The drilling results contained above are based on prior data prepared by previous owners. The Company has not yet completed the work necessary to verify the drilling results, and therefore the results should not be relied upon
- 3. Map drawn by Compañia Minera Cuzcatlan S.A. de C.V., Fortuna's Mexican subsidiary in January 2021 | Map Datum NAD27, UTM zone 14N
- 4. For full details of the 25,064-meter drill program refer to Fortuna news release dated December 9, 2021, "Fortuna drills 16.5 g/t gold over 6.3 meters at Séguéla and provides exploration update" | Refer to Slide 40



# **CAYLLOMA MINE, PERU**



## Outperformer; on target to meet upper range of annual guidance

- H1 2022 silver production<sup>4</sup> of 579,498 ounces
- H1 2022 lead production<sup>4</sup> of 16.8 million pounds
- H1 2022 zinc production<sup>4</sup> of 21.7 million pounds
- H1 2022 AISC<sup>3,5</sup> of \$18.01/oz Ag Eq
- H1 2022 realized prices<sup>5</sup> of \$23.35/oz Ag, \$1.04/lb Pb and \$1.74/lb Zn
- 2022E capital investments<sup>2</sup> of \$17.7 million, including:
  - √ \$16.3 million for sustaining capital
  - √ \$1.4 million for Brownfields exploration

Reserves <sup>1</sup> : 3.2 Mt @ 84 g/t Ag, 0.20 g/t Au, 2.53% Pb & 3.70% Z			
	2021 <sup>2</sup>	2022E <sup>2</sup>	
LOM <sup>1</sup>		6 years	
Tonnes Milled (000)	540	532	
Average milled (tpd)	1,525	1,500	
Silver Production (Moz)	1.07	1.0 - 1.1	
Gold Production (koz)	6.09	1.8 - 2.0	
Lead Production (Mlbs)	33.0	29 - 32	
Zinc Production (Mlbs)	47.5	41 - 45	
AISC <sup>3</sup> (\$/oz Ag Eq)	\$18.94	\$17.8 - \$21.1	





- Refer to slide 47 for Mineral Reserves and Mineral Resources
- 2. Refer to Fortuna news release dated January 18, 2022, "Fortuna reports 2021 full year record production of 305,859 gold equivalent ounces and issues 2022 annual guidance"
- 3. This a non-IFRS measure | Refer to slides 2 and 3 for more information on non-IFRS measures, and to review AISC for the three and six months ended June 30, 2022
- 4. Refer to Fortuna news release dated July 11, 2022, "Fortuna reports solid production of 96,712 gold equivalent ounces for the second quarter of 2022"
- 5. Refer to Fortuna news release dated August 10, 2022, "Fortuna reports results for the second quarter of 2022"
- 6. Watch the <u>Caylloma Mine video</u>

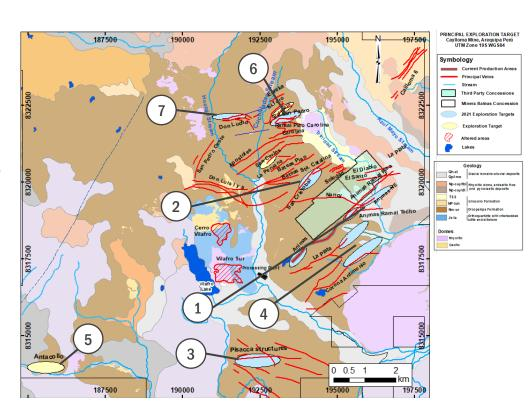
## **CAYLLOMA MINE, PERU**



## Long history, bright future

- Animas vein NE and oreshoots 1, 3, and 4
  Expansion of existing resources and current mining
- 2 San Cristóbal vein
  Extension of historic, Ag-dominant resources in epithermal veins
- Pisacca Project
  Maiden drilling of high-level, high sulfidation Au-Ag epithermal veins
- 4 La Plata / Corona Antimonio veins
  Follow-up drilling of Animas-style Ag/Au epithermal veins
- 5 Antacollo
  High-level Au-Ag epithermal veins
- 6 Zona Norte
  Extensions of multiple Ag/Au Inferred resources in epithermal veins
- Huarracco-Cuchilladas

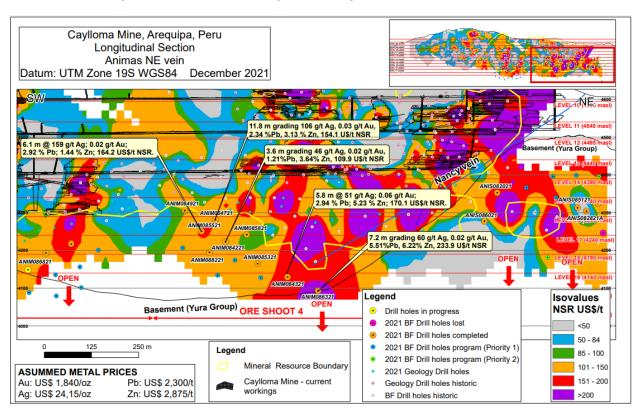
  Multiple Ag-dominant epithermal veins spaced over 1.8 kilometer x strike length up to 800 meters



# **CAYLLOMA MINE, PERU**



## Continued exploration success; open at depth



### Drill highlights include1:

- ANIM086321: 60 g/t Ag, 5.51% Pb and 6.22% Zn over an estimated true width of 7.2 meters
- ANIM084321: 51 g/t Ag, 2.94% Pb and 5.23% Zn over an estimated true width of 5.8 meters
- ANIM084721: 106 g/t Ag, 2.34% Pb and 3.13% Zn over an estimated true width of 11.8 meters
- ANIM085521: 159 g/t Ag, 2.92% Pb and 1.44% Zn over an estimated true width of 6.1 meters

# YARAMOKO MINE, BURKINA FASO



## On target to meet upper range of annual guidance

- H1 2022 gold production<sup>4</sup> of 52,788 ounces
- H1 2022 AISC<sup>3,5</sup> of \$1,334/oz Au
- H1 2022 gold realized price<sup>5</sup> of \$1,873/oz
- 2022E capital investments<sup>2</sup> of \$48.4 million, including:
  - √ \$45.9 million for sustaining capital
    - \$32.6 million for mine development extending depth at the 55 Zone
    - \$3.8 million for ventilation and refrigeration plant upgrade
  - √ \$2.5 million for Brownfields exploration

	464,000 oz Au
H2 2021 <sup>2</sup>	2022E <sup>2</sup>
	6 years
259	516
1,407	1,468
57.54	95 - 115
\$1,317	\$1,300 - \$1,650
	259 1,407 57.54





#### Notoc

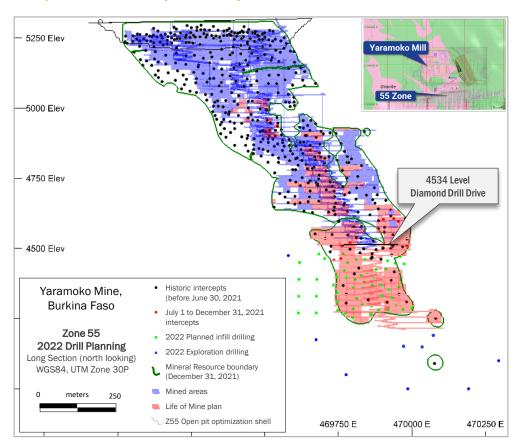
- 1. Refer to slide 48 for Mineral Reserves and Mineral Resources
- 2. Refer to Fortuna news release dated January 18, 2022, "Fortuna reports 2021 full year record production of 305.859 gold equivalent ounces and issues 2022 annual guidance"
- 3. This a non-IFRS measure | Refer to slides 2 and 3 for more information on non-IFRS measures, and to review AISC for for the three and six months ended June 30, 2022
- 4. Refer to Fortuna news release dated July 11, 2022, "Fortuna reports solid production of 96,712 gold equivalent ounces for the second quarter of 2022"
- 5. Refer to Fortuna news release dated August 10, 2022, "Fortuna reports results for the second quarter of 2022"

6. Watch the <u>Yaramoko Mine video</u>

# YARAMOKO MINE, BURKINA FASO



## Deposit remains open at depth at ~1,300 meters below surface



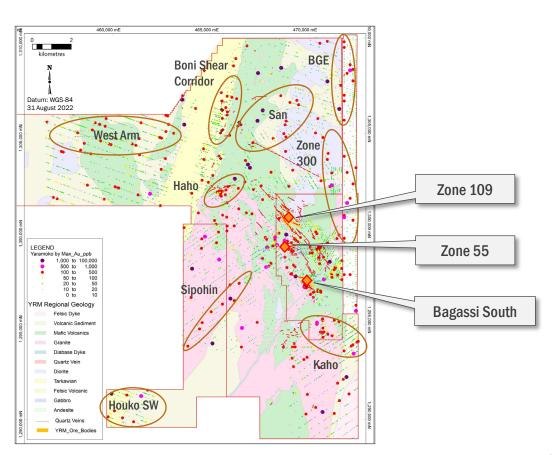
- 2022 drilling program is planned from the 4534 level
- Deeper holes are exploration holes to test structure and continuity; limited number of holes only due to angle and hole depth; refer to blue dots
- 2023 planned additional drilling will be carried out from approximately 4250 level, testing depth extensions beyond the Mineral Resource envelope, following up on historic economic intersections; refer to black dots
- Red dots are holes drilled after the Resource cut-off date June 30, 2021

# YARAMOKO MINE, BURKINA FASO



## **Regional exploration**

- Centrally located on the productive Hounde Greenstone Belt with multiple deposit styles
- High grade shear-hosted quartz vein style dominant at Yaramoko
- Clear structural control within key corridors
- Numerous geochemical anomalies remain untested across the property, with an active exploration program testing high priority targets
- Gold-in-soil anomalies up to 4 kilometers in strike length still to be drill tested





## First gold<sup>1</sup> projected by mid-2023

- Séguéla construction decision<sup>1</sup> in September 2021
- Building a 3,750 tpd mill
- Ramp-up to design capacity expected in Q3 2023
- Total initial capital of \$173.5 M
- 20-month estimated construction schedule
- As of August 31, 2022<sup>2</sup>:
  - Overall project is ~74% complete
  - ~ \$115.0 M accrued of \$173.5 M initial capital budget
  - ~ \$164.3 M committed as of August 31, 2022
- SAG mill expected to reach site in Q4 2022
- Construction of the 33kV transmission line diversion was completed, and the line energized in early August 2022
- ~ 390,000 m³ of water has collected in the water storage dam; in line with expectations and needs for commissioning and startup activities
- First structural steel erected in early August 2022

- Maiden inferred mineral resource<sup>3</sup> at the Sunbird discovery of 350,000 ounces comprised of 3.4 Mt averaging 3.16 g/t gold; additional exploration upside
- Continued reported drilling success at Koula depth and Sunbird satellite deposit and prospect represent further upside opportunities



Reserves <sup>4</sup> : 12.1 Mt @ 2.80 g/t Au containing 1.09 Moz Au		
	LOM Total / Average <sup>1,6</sup>	
LOM <sup>4</sup>	8.5 years	
LOM Gold Production (koz)	1,028	
LOM Annual Gold Production (koz)	120	
LOM Average Cash Costs <sup>7</sup> (\$/oz)	\$567	
LOM Average AISC <sup>7</sup> (\$/oz)	\$832	
Strip Ratio (waste:ore)	13.9:1	
Recoveries (%)	94.5%	
Valuation <sup>1,5,6</sup>		
Gold price (\$/oz)	\$1,600	
After-tax IRR (%)	49%	
Payback period	1.7 years	



#### Notac

- 1. Refer to Fortuna news release dated September 29, 2021, "Fortuna announces positive construction decision for its Séguéla gold Project in Côte d'Ivoire"
- 2. Refer to Fortuna news release dated September 15, 2022, "Fortuna provides construction update at its Séguéla gold Project in Côte d'Ivoire"
- 3. Refer to Fortuna news release dated March 15, 2022. "Fortuna announces maiden Inferred Mineral Resource of 350,000 ounces at 3.16 g/t gold at the Sunbird discovery at Séguéla, Côte d´Ivoire"
- 4. Refer to slide 49 for Mineral Resource at Sunbird Hesources (MRMR); these MRMR are exclusive of the maiden Inferred Mineral Resource at Sunbird
- 5. The financial metrics in this table are based upon an initial capital expenditure of \$142 million as set out in the Séguéla Feasibility Study
- 6. Refer to the NI 43-101 Technical Report, Séguéla Project, Feasibility Study, effective date: May 26, 2021 (the "Séguéla Feasibility Study")
- 7. This a non-IFRS measure | Refer to the Séguéla Feasibility Study for a discussion on the costs of the project
- 8. Watch the Séguéla gold Project Construction video Episode 2



**Processing plant area: Construction progress as of September 2022** 







**Processing plant area: Construction progress as of September 2022** 







Tailings storage facility: Construction progress as of September 2022





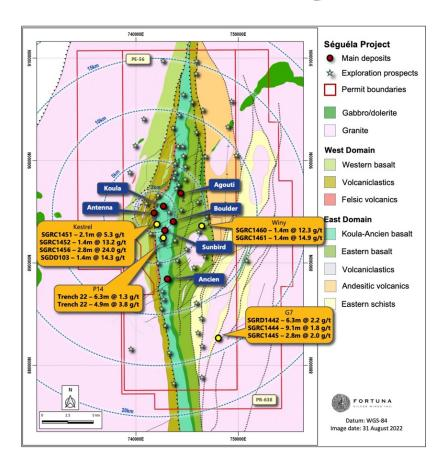
Water storage dam: Construction progress as of September 2022





## Regional exploration<sup>1</sup>: New prospects identified

- · Building on current:
  - Proven + Probable Reserves<sup>2</sup> = 1.088 koz Au
  - Measured + Indicated Resources<sup>2</sup> = 244 koz Au
  - Inferred Resources<sup>2</sup> = 454 koz Au
- Property is considered as highly prospective with a relatively immature exploration profile
- Strong exploration pipeline with >30 highly prospective targets untested with continuous target generation and testing underway
- Deposits to date are characterized by high grade, coarse gold quartz vein hosted systems which are supportive of robust economics
- High grade deposits remain open at depth below current pit shells at Koula, Ancien and Sunbird; underground potential yet to be considered

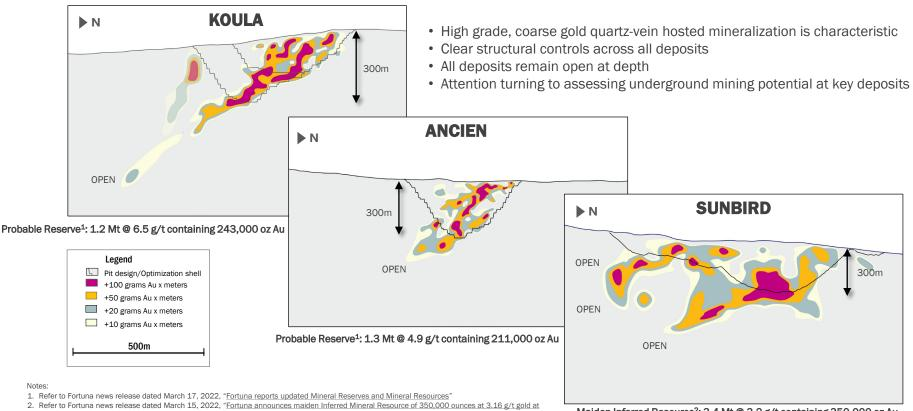


Note

<sup>1.</sup> Refer to Fortuna news release dated September 12, 2022, "Fortuna extends gold mineralization at Sunbird and identifies new regional prospects at Séguéla, Côte d´Ivoirs"



## High grade deposits remain open at depth



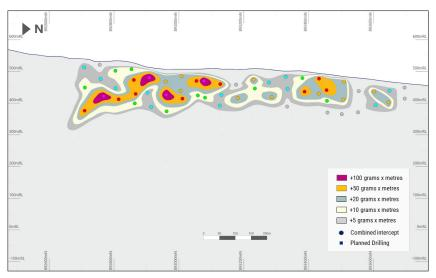
Maiden Inferred Resource<sup>2</sup>: 3.4 Mt @ 3.2 g/t containing 350,000 oz Au

the Sunbird discovery at Séguéla, Côte d'Ivoire"

28



## Sunbird Deposit<sup>1</sup>: Continued resource growth



| 100mRL | 1

H1 2021 exploration at Sunbird

## H1 2022 exploration at Sunbird<sup>1</sup>

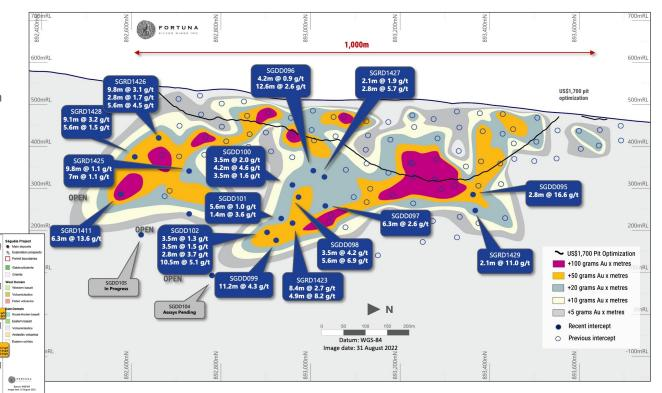
- Maiden Inferred Resource<sup>2</sup>: 3.4 Mt @ 3.16 g/t Au for 350,000 ounces
- · Deposit remains open at depth and along strike
- Drilling continuing to expand the mineralized footprint

- 1. Refer to Fortuna news release dated June 7, 2022, "Fortuna drills 18.3 g/t gold over 11.9 meters at the Séguéla Project, Côte d'Ivoire"
- 2. Refer to Fortuna news release dated March 15, 2022, "Fortuna announces maiden Inferred Mineral Resource of 350,000 ounces at 3.16 g/t gold at the Sunbird discovery at Séguéla. Côte d'Ivoire"



## Sunbird Deposit: Continued resource growth<sup>1</sup>

- Located approximately 1.5 kilometers southeast of Antenna
- Maiden Sunbird inferred mineral resource<sup>2</sup> of 3.4 Mt averaging 3.16 g/t gold for 350,000 ounces with additional exploration upside
- Hosted in the same geological corridor as the high grade Koula and Ancien deposits
- Drilling continues to expand the mineralized footprint
- Mineralization remains open along strike (>1 kilometer) and at depth (>300 meters below surface)

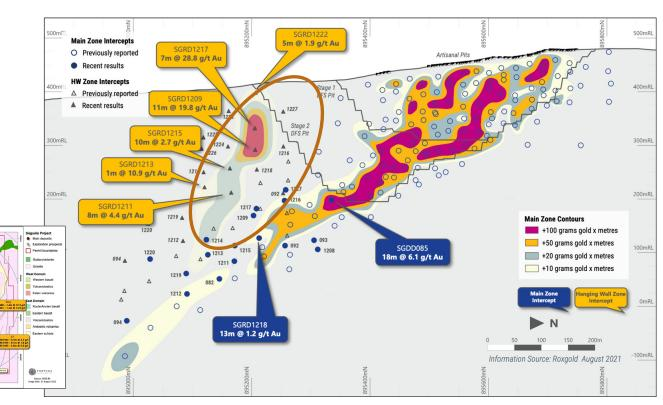


- 1. Sunbird Prospect long-section looking west | Refer to Fortuna news release dated September 12, 2022, "Fortuna extends gold mineralization at Sunbird and identifies new regional prospects at Séguéla, Côte d'Ivoire"
- 2. Refer to Fortuna news release dated March 15, 2022, "Fortuna announces maiden Inferred Mineral Resource of 350,000 ounces at 3.16 g/t gold at the Sunbird discovery at Séguéla, Côte d´Ivoiro"



## Koula Deposit: High grade hanging wall lode<sup>1</sup>

- Located approximately 1 kilometer northeast of the Antenna pit and 1.2 kilometers north from the Sunbird deposit
- Hosted in the same geological corridor as the high grade Sunbird and Ancien deposits
- High grade intersections in new hanging wall lode not included in the definitive feasibility study
- Further drilling planned in the second half of 2022 to explore extending the mineralized envelope
- Investigations underway for underground potential



#### Note:

- 1. Refer to Fortuna news release dated September 7, 2021, "Fortuna intersects 17.2 g/t Au over 30m at Sunbird Prospect, Séguéla, Cote d'Ivoire and 17.9 g/t Au over 5.4m at Galgouli Prospect, Boussoura, Burkina Faso"
- 2. Séguéla regional map inset: refer to Figure 2 in Fortuna news release dated September 12, 2022, "Fortuna extends gold mineralization at Sunbird and identifies new regional prospects at Séguéla, Côte d'Ivoire"

## **GREENFIELDS EXPLORATION IN LATIN AMERICA**



## **Building the base**





### **Baborigame, Mexico**

- Gold
- 600 hectares, expandable by 1,500 hectares
- Open-pit targets in vein/ stockwork intersection zones
  - 700 x 900-meter Au-in-soil anomaly inadequately drilled
- Outcropping disseminated Au over 300 x 80 meter inadequately drilled

## **Higo Blanco, Mexico**

- · Silver, gold
- 1,000-hectare land package
- Mapping, sampling, geophysics, drill planning

## **Cerro Lindo, Argentina**

- Gold
- 10,000 hectares, 70 kilometers west of the Lindero Mine
- Multiple high-level, acid sulfate alteration zones never drill tested (2.7 x 2.9 kilometer and 2.5 x 8 kilometer)
- Stratiform clay-alunite lithocaps, associated silicified units hosting hematitie, alunite, jarosite, local vuggy silica

### Solitario, Argentina

- Gold
- · 8,000-hectare land package
- Generative exploration



#### Note

## **2021 ESG PERFORMANCE**



## Measured against heightened standards by key stakeholders

Sustainalytics ESG Risk Rating Report

## Medium Risk

NEGL	LOW	MED	HIGH	SEVERE
0-10	10-20	20-30	30-40	40+

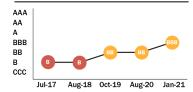
#### **ESG Risk Rating Ranking**

UNIVERSE	RANK PERCENT (1st = lowest risk) (1st = lowest	
Global Universe	<b>6641</b> /13121	51st
Precious Metals INDUSTRY	<b>13</b> /114	12th
Precious Metals Mining	<b>3</b> /28	8th



	ccc	В	BB	BBB	Α	AA	AA
LAST UPDATE: March 19, 2021							

#### **ESG** Rating history



ESG Rating history shows five most recent rating actions

# **ISS ESG ▷**

#### **Key Results**

Rating	Decile Rai
C+	2

Transparency Level Performance score Very High 44.37

Status Prime Threshold **Not Prime** 

Decile Rank

10 9 8 7 6 5 4 Low relative performance

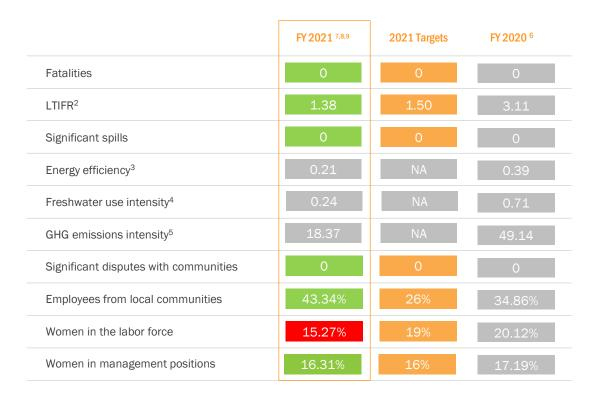






## **2021 ESG PERFORMANCE**

## Prioritized<sup>1</sup> corporate KPIs





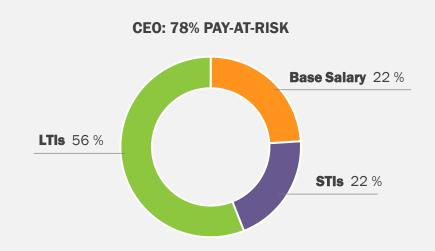
- Unless noted, figures incorporate Lindero, San Jose, Yaramoko and Caylloma mines and Fortuna corporate offices
- 2. Lost Time Injury Frequency Rate = (lost time injuries x 1,000,000) / man hours; figures are presented under ICMM LTI definition
- 3. Energy use per tonne of processed ore intensity (GJ/t); 2021 figures were calculated using the new Corporate Carbon Footprint methodology
- 4. Volume of freshwater consumed per tonne of processed ore intensity (m³/t)
- Greenhouse gas (GHG) emissions intensity per thousands of tonne of processed ore (tCO<sub>2</sub>eq / kt). 2021 figures were calculated using the new Corporate Carbon Footprint methodology
- 6. 2020 data was calculated incorporating only Caylloma and San Jose mines and Fortuna corporate offices
- 7. 2021 Overall data includes Yaramoko and Lindero
- 2021 environmental intensity results are impacted by the large contribution of ore processed from Lindero
- Colors used represent achievement of 2021 targets: green = target achieved | red = needs improvement
- 10. NA: not applicable

## **PAY-FOR-PERFORMANCE**



## CEO pay-for-performance<sup>1</sup> compensation structure aligned with long-term interests of shareholders

- ✓ Short-term cash incentives (STI) geared to achievement of annual corporate pre-defined metrics: financial, operational, growth and ESG
- ✓ Long-term incentive (LTI) provided in the form of equity compensation (RSUs² and PSUs³) which are subject to a 3-year vesting period
- ✓ CEO minimum ownership of shares 3-times base salary
- ✓ Incentive Compensation Clawback Policy to ensure incentive compensation paid by the Company to its officers, directors, and employees is based on accurate financial and operational data



- Relates to fiscal 2022
- 2 Restricted Share Unit
- 3. Performance Share Unit

### **2022E ANNUAL GUIDANCE**



369 to 420 koz Au Eg<sup>1</sup>; a projected increase of 1% to 14% over 2021 production of 367 koz Au Eg<sup>2</sup>

#### PRODUCTION<sup>3</sup>



Silver

6.2 - 6.9 Moz

Gold

244 - 280 koz

San Jose Mine **MEXICO** 

**13.7 - 16.1** 

(\$/oz Ag Eq)

**AISC**<sup>1,3,4</sup>

Caylloma Mine **PERU** 

**17.8 - 21.1** 

(\$/oz Ag Eq)



Zinc

**41 - 45** Mlbs



Lead

**29 - 32** Mlbs

Lindero Mine **ARGENTINA** 

900 - 1,100

(\$/oz Au)

Yaramoko Mine BURKINA FASO

**1,300 - 1,650** 

(\$/oz Au)

#### Notes:

- 1. Au Eq includes gold, silver, lead and zinc and is calculated using the following metal prices: \$1,700/oz Au, \$22/oz Ag, \$2,100/t Pb and \$2,700/t Zn or Au:Ag = 1:77.27, Au:Pb = 1:0.81, Au:Zn = 1:0.63
- 2. Au Eq includes gold, silver, lead and zinc and is calculated using the following FY 2021 realized metal prices of \$1,789/oz Au, \$25.2/oz Ag, \$2,199/t Pb and \$2,991/t Zn or Au:Ag = 1:71.08, Au:Pb = 1:0.81, Au:Zn = 1:0.60
- 3. Refer to Fortuna news release dated January 18, 2022, "Fortuna reports 2021 full year record production of 305,859 gold equivalent ounces and issues 2022 annual guidance"
- 4. AISC is a non-IFRS financial measure. | For a comparison of AISC for 2021 for the San Jose, Lindero, Yaramoko and Caylloma mines and a detailed description of these measures, refer to the Non-IFRS Measures section of the Fortuna MD&A for the year ended December 31, 2021



## **CONTACT**

CARLOS BACA
Director of Investor Relations

info@fortunasilver.com

fortunasilver.com



@fortuna\_silver



**fortunasilvermines** 

NYSE: FSM | TSX: FVI





### **CAPITAL STRUCTURE AND OWNERSHIP**



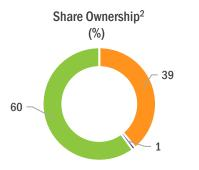
Outstanding shares<sup>1</sup> 291.5 M

#### **NYSE: FSM<sup>2</sup>**

Share price US\$2.60 52-week range (Hi - Lo) US\$5.52 - 2.17 3-month average volume per day 5.0 M shares Market capitalization US\$0.8 B

#### TSX: FVI<sup>2</sup>

Share price C\$3.38
52-week range (Hi - Lo) C\$6.95 - 2.86
3-month average volume per day 0.7 M shares
Market capitalization C\$1.0 B





Insiders

■ Unknown³



#### Notes:

- 1. Outstanding shares as of August 10, 2022
- 2. Source: FactSet as of September 12, 2022
- 3. Value represents difference between shares held by Institutions and Insiders and shares outstanding | Individual [retait] investors who have not crossed a disclosure threshold | Mutual funds not covered due to non-disclosure laws e.g., Cayman Islands | Institutional investors in US managing less than \$100 million and do not file 13F | Institutional investors outside the US who disregard 13F requirements or manage less than \$100 million

### **BOARD OF DIRECTORS**





**DAVID LAING** 

Board Chair | Independent Director

Mining engineer with 40 years of experience in the industry. David is an independent mining consultant. He was formerly the COO of both Equinox Gold and True Gold Mining. He was also COO and Executive VP, Quintana Resources Capital, a base metals streaming company. David was also one of the original executives of Endeavour Mining.

Chair of the Sustainability Committee and a Member of the Compensation Committee



**JORGE A. GANOZA** 

President, CEO and Director

Co-founder of Fortuna. Peruvian geological engineer with over 25 years of experience in mineral exploration, mining and business development throughout Latin America. Has led Fortuna's growth and acquisitions since inception. Jorge served as director of Ferreycorp from March 2017 to July 2020.



**DAVID FARRELL** 

Independent Director

A Corporate Director, with over 25 years of corporate and mining experience. Negotiated, structured and closed more than \$25 billion worth of M&A and structured financing transactions for natural resource companies. Previously, President of Davisa Consulting, a private consulting firm working with global mining companies.

Chair of the Compensation Committee, Chair of the Corporate Governance and Nominating Committees and Member of the Audit Committee



**KYLIE DICKSON** 

**Independent Director** 

Executive with over 14 years of experience in the mining industry. Kylie has worked with companies at various stages of the mining lifecycle including playing a key role in multiple financings and M&A. Kylie was most recently the VP, Business Development at Equinox Gold.

Chair of the Audit Committee and Member of the Corporate Governance and Nominating Committee



**MARIO SZOTLENDER** 

Director

Co-founder of Fortuna. Financier, businessman and Director of Atico Mining, Endeavour Silver, and Radius Gold.

Member of the Sustainability Committee



KATE HARCOURT

Independent Director

Sustainability professional with over 30 years of experience, principally in the mining industry. Kate has worked with a number of mining companies and as a consultant for International Finance Corp.

Member of the Sustainability Committee



**ALFREDO SILLAU** 

Independent Director

Managing Partner, CEO and Director of Faro Capital, an investment management firm that manages private equity and real estate funds.

Member of the Audit, Compensation, and Corporate Governance and Nominating Committees



**SALMA SEETAROO** 

Independent Director

Executive with over 16 years' experience working on debt, equity and special situations investments in Africa. Co-founder and CEO of Cashew Coast, an integrated cashew business located in Côte d'Ivoire. Director of GoviEx Uranium Inc., a Canadian TSX.V listed company.

### **EXECUTIVE LEADERSHIP TEAM**





JORGE A. GANOZA

President, CEO and Director

Co-founder of Fortuna. Peruvian geological engineer with over 25 years of experience in mineral exploration, mining and business development throughout Latin America. Has led Fortuna's growth and acquisitions since inception. Jorge served as director of Ferreycorp from March 2017 to July 2020.



**LINDA DESAULNIERS** 

Corporate Counsel and Chief Compliance Officer

Over 20 years of legal experience in private practice acting for a broad range of Canadian and foreign public companies, primarily in the mining industry; specializing in corporate finance, corporate and commercial law.



LUIS D. GANOZA
Chief Financial Officer

Over 16 years of experience in the operations and financial management of public mining companies. Luis also serves as Chairman of the Board of Atico Mining.



**CESAR VELASCO** 

Chief Operating Officer – Latin America

A skilled executive with 23 years of global experience in the mining and manufacturing industry, Cesar has been with Fortuna since 2018 and was the designated leader for the Fortuna-Roxgold integration.



**DAVID WHITTLE** 

Chief Operating Officer - West Africa

David joined Fortuna in July 2021 and held the position of Vice President Operations – West Africa until September 2022. He has over 30 years of mining operations experience across several commodities and locations around the world. David has been responsible since 2019 for the operational performance of the Yaramoko Mine in Burkina Faso and has implemented strategies to lower costs and improve efficiency.



**PAUL WEEDON** 

Senior Vice President, Exploration

Over 30 years of international mining industry experience in exploration, development and production in Africa and Australia spanning junior to major mining companies.



**ERIC CHAPMAN** 

Senior Vice President, Technical Services

A geologist with over 20 years of experience who has provided technical guidance to Fortuna since 2011. Previously Eric was a Senior Consultant to Snowden Mining Industry Consultants working on a variety of mine and exploration projects in Africa and the Americas.



JULIEN BAUDRAND

Senior Vice President, Sustainability

More than 15 years of experience in social and environmental management in the mining industry in Africa and he spent his first 10 years in the public sector or in consulting.

### **MANAGEMENT LEADERSHIP TEAM**





MANUEL RUIZ-CONEJO
Senior Vice President, Mining

Over 25 years of experience in the execution of multi-million-dollar mining projects and the implementation of community relations programs in Latin America.



**JOSE PACORA** 

Senior Vice President, Special Projects

Over 30 years of experience in the mining industry working for both engineering firms and mining companies developing strong capabilities in engineering, construction and project management.



**CARLOS MANRIQUE** 

Vice President, Operations - Latin America

With 21 years of industry experience related to operational, project management and technical services, Carlos has been with Fortuna since 2010 and has held senior management positions at each of the company's three mines in Latin America.



**ERIC GRATTON** 

General Manager, External Relations - West Africa

Over 29 years of management experience in the mining industry in finance, operational support and government relations in West Africa and Canada.



**RAFAEL HELGUERO** 

Country Head - Peru

Over 20 years experience in various management roles in finance, organization and business development, including process improvement, innovation and cultural transformation, in the finance, agriculture and mining sectors.



**LUIZ CAMARGO** 

Country Head - Mexico

Over 40 years of extensive global experience related to primary industries in mining, steel, and paper, holding senior positions in several multinational companies.



**WILBER ZAMORA** 

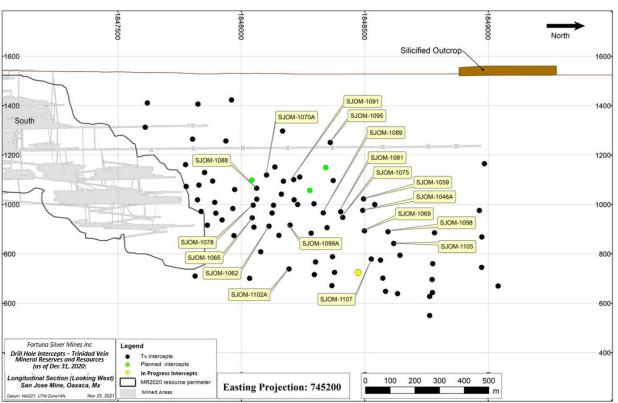
Country Head - Argentina

Experienced mining engineer with years of experience working at Fortuna's operations in Argentina.

### **BROWNFIELDS EXPLORATION - AMERICAS**



### San Jose Mine: Continuity of high-grade mineralization in the Trinidad Norte structure



#### Drill highlights include1:

- SJOM1088: 245 g/t Ag and 1.41 g/t Au over an estimated true width of 4.6 meters
- SJOM1091: 506 g/t Ag and 2.61 g/t Au over an estimated true width of 1.7 meters
- SJOM1105: 302 g/t Ag and 0.77 g/t Au over an estimated true width of 1.8 meters including 1,010 g/t Ag over 0.5 meters

### **LINDERO MINE, ARGENTINA**

# FORTUNA SILVER MINES INC.

#### Mineral Reserves and Mineral Resources

	Tonnoo	۸.,	0	<b>Contained Metal</b>	
Classification	Tonnes (000)	Au (g/t)	Cu - (%)	Au (koz)	
Proven & Probable Reserves	88,607	0.57	0.10	1,614	
Measured & Indicated Resources	33,275	0.39	0.09	415	
Inferred Resources	27,052	0.43	0.11	373	

- 1. Mineral Reserves and Mineral Resources are as defined by the 2014 CIM Definition Standards for Mineral Resources and Mineral Reserves
- 2 Mineral Resources are exclusive of Mineral Reserves
- 3. Mineral Resources that are not Mineral Reserves do not have demonstrated economic viability
- 4. Factors that could materially affect the reported Mineral Resources or Mineral Reserves include; changes in metal price and exchange rate assumptions; changes in local interpretations of mineralization; changes to assumed metallurgical recoveries, mining dilution and recovery; and assumptions as to the continued ability to access the site, retain mineral and surface rights titles, maintain environmental and other regulatory permits, and maintain the social license to operate
- 5. Lindero Mineral Resources and Reserves are estimated as of July 31, 2021 and reported as of December 31, 2021 taking into account production-related depletion for the period through December 31, 2021
- 6. Mineral Reserves for the Lindero Mine are reported based on open pit mining within a designed pit shell based on variable gold cut-off grades and gold recoveries by metallurgical type. Met type 1 cut-off 0.26 g/t Au, recovery 75.4%; Met type 2 cut-off 0.25 g/t Au, recovery 78.2%; Met type 3 cut-off 0.25 g/t Au, recovery 78.5%. Mining recovery is estimated to average 100% and mining dilution 0% having been accounted for during block regularization to 10m x 10m x 8m size. The cut-off grades and pit designs are considered appropriate for long term gold prices of \$1,600/oz, estimated mining costs of \$1.50 per tonne of material, total processing and process g&A costs of \$6.97 per tonne of ore, and refinery costs net of pay factor of \$7.10 per ounce gold. A new study suggested an increased heap leach capacity to 1.15 Mt, therefore eliminates the previous year's Mineral Reserves restriction of 84.2 Mt. Reported Proven Reserves include 4.7 Mt averaging 0.49 g/t Au of stockpiled material. Mineral Reserves are reported within the same conceptual pit shell above a 0.2 g/t Au cut-off grade based on the same parameters used for Mineral Reserves and a 15% upside in metal prices
- 7. Eric Chapman, P. Geo. (EGBC #36328) is the Qualified Person for resources and Amri Sinuhaji, P. Eng. (EGBC #48305) is the Qualified Person for reserves, being an employee and former employee of Fortuna Silver Mines Inc.
- 8. Totals may not add due to rounding

### **SAN JOSE MINE, MEXICO**

#### FORTUNA SILVER MINES INC.

#### **Mineral Reserves and Mineral Resources**

	Townso	۸ ۰۰	۸.,	<b>Contained Metal</b>		
Classification	Tonnes Ag (000) (g/t	(g/t)	Au (g/t)	Ag (Moz)	Au (koz)	
Proven & Probable Reserves	2,989	180	1.17	17.3	113	
Measured & Indicated Resources	940	99	0.66	3.0	20	
Inferred Resources	3,011	125	0.93	12.1	90	

- 1. Mineral Reserves and Mineral Resources are as defined by the 2014 CIM Definition Standards for Mineral Resources and Mineral Reserves
- 2 Mineral Resources are exclusive of Mineral Reserves
- 3. Mineral Resources that are not Mineral Reserves do not have demonstrated economic viability
- 4. Factors that could materially affect the reported Mineral Resources or Mineral Resources or Mineral Resources in metal price and exchange rate assumptions; changes in local interpretations of mineralization; changes to assumed metallurgical recoveries, mining dilution and recovery; and assumptions as to the continued ability to access the site, retain mineral and surface rights titles, maintain environmental and other regulatory permits, and maintain the social license to operate
- 5. San Jose Mineral Resources and Reserves are estimated as of June 30, 2021 and reported as of December 31, 2021 taking into account production-related depletion for the period through December 31, 2021
- 6. Mineral Reserves for the San Jose Mine are based on underground mining within optimized stope designs using an estimated NSR break-even cut-off grade of \$62.0/t to \$67.8/t equivalent to 109 to 120 g/t Ag Eq based on assumed metal prices of \$21/0z Ag and \$1,600/oz Au; estimated metallurgical recovery rates of 91% for Ag and 90% for Au and mining costs of \$33.89/t (C&F) \$28.00/t (SLS); processing costs of \$16.23/t; and other costs including distribution, management, community support and general service costs of \$17.73/t based on actual operating costs. Mining recovery is estimated to 92% (C&F) and 93% (SLS) and mining dilution 14% (C&F) and 24% (SLS). Mineral Resources are reported at a 100 g/t Ag Eq cut-off grade based on the same parameters used for Mineral Reserves and a 15% upside in metal prices. Proven & Probable Reserves include 1.94 Mt containing 11.3 Moz of silver and 63.5 koz of gold reported at a 111 to 122 g/t Ag Eq cut-off grade and Inferred Resources totaling 2.2 Mt containing 8.8 Moz of silver and 65.4 koz of gold reported at a 100 g/t Ag Eq cut-off grade located in the Taviche Oeste concession and subject to a 2.5% royalty
- 7. Eric Chapman, P. Geo. (EGBC #36328) is the Qualified Person for resources and Amri Sinuhaii, P. Eng. (EGBC #48305) is the Qualified Person for reserves, being an employee and former employee of Fortuna Silver Mines Inc.
- 8. Totals may not add due to rounding procedures

### **CAYLLOMA MINE, PERU**



#### Mineral Reserves and Mineral Resources

Classification	Tonnoo	٨٨	۸.,	Db	<b>7</b> n	Contained Metal	
	Tonnes (000)	Ag (g/t)	Au (g/t)	Pb (%)	Zn (%)	Ag (Moz)	Au (koz)
Proven & Probable Reserves	3,167	84	0.20	2.53	3.70	8.6	20.2
Measured & Indicated Resources	2,718	86	0.26	1.65	3.13	7.5	23.1
Inferred Resources	3,809	116	0.59	2.03	3.50	14.2	72.7

- 1. Mineral Reserves and Mineral Resources are as defined by the 2014 CIM Definition Standards for Mineral Resources and Mineral Reserves
- 2 Mineral Resources are exclusive of Mineral Reserves
- 3. Mineral Resources that are not Mineral Reserves do not have demonstrated economic viability
- 4. Factors that could materially affect the reported Mineral Resources or Mineral Resources or Mineral Resources in metal price and exchange rate assumptions; changes in local interpretations of mineralization; changes to assumed metallurgical recoveries, mining dilution and recovery; and assumptions as to the continued ability to access the site, retain mineral and surface rights titles, maintain environmental and other regulatory permits, and maintain the social license to operate
- 5. Caylloma Mineral Resources and Reserves are estimated as of June 30, 2021 and reported as of December 31, 2021 taking into account production-related depletion for the period through December 31, 2021
- 6. Mineral Reserves for the Caylloma Mine are reported above NSR breakeven cut-off values based on underground mining methods including; mechanized (breasting) at \$82.79/t; mechanized (uppers) at \$77.33/t; semi-mechanized at \$90.19/t; and a conventional method at \$155.1/t; using assumed metal prices of \$21/oz Ag, \$1,600/oz Au, \$2,000/t Pb and \$2,500/t Zn; metallurgical recovery rates of 82.5% for Ag, 45% for Au, 90% for Pb and 89% for Zn. Mining, processing and administrative costs used to determine NSR cut-off values were estimated based on actual operating costs incurred from July 2020 through June 2021. Mining recovery is estimated to average 95% with average mining dilution ranging from 21% to 37% depending on the mining methodology. Mineral Resources are reported at an NSR cut-off grade of \$65/t for veins classified as wide (Animas, Animas NE, Nancy, San Cristobal) and \$135/t for veins classified as narrow (all other veins) based on the same parameters used for Mineral Resources and a 15% upside in metal prices
- 7. Eric Chapman, P. Geo. (EGBC #36328) is the Qualified Person for resources and Amri Sinuhaji, P. Eng. (EGBC #48305) is the Qualified Person for reserves, being an employee and former employee of Fortuna Silver Mines Inc.
- 8. Totals may not add due to rounding procedures

### YARAMOKO MINE, BURKINA FASO



#### **Mineral Reserves and Mineral Resources**

	Tonnos	Δ.,	<b>Contained Metal</b>	
Classification	Tonnes (000)	Au (g/t)	Au (koz)	
Proven & Probable Reserves	2,126	6.78	464	
Measured & Indicated Resources	504	5.80	94	
Inferred Resources	247	4.41	35	

- 1. Mineral Reserves and Mineral Resources are as defined by the 2014 CIM Definition Standards for Mineral Resources and Mineral Reserves
- 2 Mineral Resources are exclusive of Mineral Reserves
- 3. Mineral Resources that are not Mineral Reserves do not have demonstrated economic viability
- 4. Factors that could materially affect the reported Mineral Resources or Mineral Resources or Mineral Resources in metal price and exchange rate assumptions; changes in local interpretations of mineralization; changes to assumed metallurgical recoveries, mining dilution and recovery; and assumptions as to the continued ability to access the site, retain mineral and surface rights titles, maintain environmental and other regulatory permits, and maintain the social license to operate
- 5. Mineral Resources and Reserves for the Yaramoko gold Mine are estimated as of June 30, 2021 for underground and as of February 2, 2021 for open pit, and reported as of December 31, 2021 taking into account production-related depletion for the period through December 31, 2021
- 6. Mineral Reserves for Yaramoko are reported at a cut-off grade of 0.9 g/t Au for the 55 Zone open pit based on an assumed gold price of \$1,500/oz, 3.4 g/t Au for 55 Zone underground and 3.0 g/t Au for Bagassi South underground, based on an assumed gold price of \$1,600/oz, metallurgical recovery rates of 98.0%, surface mining costs of \$3.26/t, G&A costs of \$14.5/t, and processing cost of \$22.85/t, underground mining costs of \$101.9/t, G&A costs of \$24.1/t, and processing cost of \$27.7/t. Underground mining recovery is estimated at 85% and 91% for Bagassi South and 55 Zone stopes respectively and 100% for sill drifts. A mining dilution factor of 10% has been applied for sill drifts, 0.7 meter and 1.0 meter dilution skin has been applied for 55 Zone and Bagassi South stopes respectively. Surface Mineral Reserves are reported in situ at a gold grade cut-off grade of 0.5 g/t Au for the 55 Zone open pit and 2.7 g/t Au for underground, based on an assumed gold price of \$1,700/oz and the same costs, metallurgical recovery and constrained within an optimized pit shell. The Yaramoko Mine is subject to a 10% carried interest held by the government of Burkina Faso.
- 7. Matthew Cobb, (MAIG #5486) is the Qualified Person responsible for Mineral Resources being an employee of Roxgold Inc. (a wholly-owned subsidiary of Fortuna), Craig Richards, P.Eng. (APEGA #41653) is the Qualified Person responsible for the underground and open pit Mineral Reserves, being an employee of Fortuna
- 8. Totals may not add due to rounding

# SÉGUÉLA PROJECT, CÔTE D'IVOIRE



#### **Mineral Reserves and Mineral Resources**

	Tonno	Δ.,	<b>Contained Metal</b>	
Classification	Tonnes (000)	Au - (g/t)	Au (koz)	
Proven & Probable Reserves	12,100	2.80	1,088	
Measured & Indicated Resources	3,811	2.00	244	
Inferred Resources	4,935	2.89	454	

- 1. Mineral Reserves and Mineral Resources are as defined by the 2014 CIM Definition Standards for Mineral Resources and Mineral Reserves
- 2 Mineral Resources are exclusive of Mineral Reserves
- 3. Mineral Resources that are not Mineral Reserves do not have demonstrated economic viability
- 4. Factors that could materially affect the reported Mineral Resources or Mineral Resources or Mineral Resources in metal price and exchange rate assumptions; changes in local interpretations of mineralization; changes to assumed metallurgical recoveries, mining dilution and recovery; and assumptions as to the continued ability to access the site, retain mineral and surface rights titles, maintain environmental and other regulatory permits, and maintain the social license to operate
- 5. Mineral Resources and Reserves for the Séguéla gold Project are estimated and reported as of March 31, 2021 with the exception of the Sunbird deposit which is estimated and reported as of December 31, 2021
- 6. Mineral Reserves for Séguéla are reported constrained within optimized pit shells at an incremental cut-off grade of 0.54 g/t Au for Antenna, 0.55 g/t Au for Agouti, 0.55 g/t Au for Boulder, 0.56 g/t Au for Koula and 0.56 g/t Au for Ancien deposits based on an assumed gold price of \$1.500/oz, metallurgical recovery rate of 94.5%, mining cost of \$2.87/t for Antenna, \$2.74/t for Agouti, \$2.81/t for Boulder, \$2.85/t for Koula and \$2.93/t for Ancien, processing and G&A costs of \$2.164/t, mining owner cost of \$1.30/t, refining cost of \$2.60/oz and royalty rate of 6%. The Mineral Reserves pit design were completed based on overall slope angle recommendations of between 37° and 57° for Antenna, koula and Agouti deposits from oxide to fresh weathering profiles, between 34° and 56° for Ancien deposit from oxide to fresh weathering profiles. The Mineral Reserves are reported in situ with modifying factors of 15% mining dilution and 90% mining recovery applied. Mineral Resources for Séguéla are reported in situ at a cut-off grade of 0.3 g/t Au for Antenna and 0.5 g/t Au for the satellite deposits, based on an assumed gold price of \$1,700/oz and constrained within preliminary pit shells. The Séguéla gold Project is subject to a 10% carried interest held by the government of Cote d'Ivoire.
- 7. Matthew Cobb (MAIG #5486) is the Qualified Person responsible for Mineral Resources, being an employee of Roxgold Inc. (a wholly-owned subsidiary of Fortuna). Shane McLeay (FAUSIMM #222752) is the Qualified Person responsible for Mineral Reserves, being an employee of Entech Pty Ltd.
- 8. Totals may not add due to rounding procedures