

A diversified and growing global intermediate gold and silver producer







NYSE: FSM | TSX: FVI

CORPORATE PRESENTATION

JULY 2023

CAUTIONARY STATEMENT ON FORWARD LOOKING STATEMENTS



This corporate presentation contains forward looking statements which constitute "forward-looking information" within the meaning of applicable Canadian securities legislation and "forward looking statements" within the meaning of the "safe harbor" provisions of the United States Private Securities Litigation Reform Act of 1995 (collectively, "Forward-looking Statements"). All statements included herein, other than statements of historical fact, are Forward-looking Statements and are subject to a variety of known and unknown risks and uncertainties which could cause actual events or results to differ materially from those reflected in the Forward-looking Statements.

The Forward-looking Statements in this corporate presentation include, without limitation, statements about the Company's business strategy, outlook and plans; its plans for its mines and mineral properties; Fortuna's 2023 annual guidance, including expectations regarding the Company's production, cash costs and all-in sustaining costs (on a consolidated and on a segmented basis), proposed capital investments and Brownfields and Greenfields exploration programs; forecast total production, mineral reserves, mineral resources, metal grades, recoveries, forecast total cash costs and all-in sustaining costs; the Company's ability to achieve the exploration, production, cost and development expectations for its respective operations and projects; the achievement of design recovery parameters in the processing plant and the projected ramp up in production at the Séguéla Mine in Q3 2023, the proposed acquisition (the "Transaction") of Chesser Resources Limited ("Chesser"), the ability to prove and expand a NI 43-101 mineral resource at the Diamba Sud project; estimated mineral reserves and mineral resources; the Company's liquidity and debt levels, future plans and objectives based on forecasts of future operational or financial results; the estimates of expected or anticipated economic returns from the Company's mining operations including future sales of metals, gold doré, concentrate or other products produced by the Company; uncertainties related to development projects and new mining operations such as the Séguéla Mine, including the possibility that actual capital and operating costs and economic returns will differ significantly from those estimated or/or to production: anticipated approvals and other matters.

Often, but not always, these Forward-looking Statements can be identified by the use of words such as "estimated", "potential", "open", "future", "assumed", "scheduled", "anticipated", "projected", "used", "detailed", "has been", "gain", "planned", "reflecting", "will", "containing", "remaining", "expected", "to be", or statements that events, "could" or "should" occur or be achieved and similar expressions, including negative variations.

The forward-looking statements in this corporate presentation also include financial outlooks and other forward-looking metrics relating to Fortuna and its business, including references to financial and business prospects and future relats of operations, including production, and cost guidance, anticipated future financial performance and anticipated production, costs and other metrics provided in respect of the Séguéla Mine; the proposed acquisition of Chesser. Such information, which may be considered future oriented financial information or financial outlooks within the meaning of applicable Canadian securities legislation (collectively, "FOFI"), has been approved by management of the Company and is based on assumptions which management believes were reasonable on the date such FOFI was prepared, having regard to the industry, business, financial conditions, plans and prospects of Fortuna and its business and properties. These projections are provided to describe the prospective performance of the Company's business and operations. Nevertheless, readers are cautioned that such information is highly subjective and should not be relied on as necessarily indicative of future results and that actual results may differ significantly from such projections. FOFI constitutes forward-looking statements and is subject to the same assumptions, uncertainties, risk factors and qualifications as set forth below.

Forward-looking Statements involve known and unknown risks, uncertainties and other factors which may cause the actual results, performance or achievements of the Company to be materially different from any results, performance or achievements expressed or implied by the Forward-looking Statements. Such uncertainties and factors include, among others, changes in general economic conditions and financial markets; uncertainties related to the transition of development projects to new mining operations such as the Séguéla Mine, including the possibility that actual capital and operating costs and economic returns will differ significantly from those estimated for such projects prior to production; risks associated with war and other geo-political hostilities such as the Ukrainian - Russian conflict, any of which could continue to cause a disruption in global economic activity and impact the Company's business, operations, financial condition and share price; escalating costs may affect production, development plans and cost estimates for the Company's mines; the ability of Minera Cuzcatlan to successfully contest and revoke the resolution issued by SEMARNAT and reconfirm the 12-year extension period for the San Jose EIA granted by SEMARNAT; adverse changes in prices for gold, silver and other metals; rising input and labour costs; and higher rates of inflation; technological and operational hazards in Fortuna's mining and mine development activities; market risks related to the sale of the Company's doré, concentrates and metals; future development risks, risks inherent in mineral exploration and project development and infrastructure; uncertainties inherent in the estimation of mineral reserves, mineral resources, and metal recoveries; the Company's ability to replace mineral reserves; changes to current estimates of mineral reserves and resources; changes to production estimates; the Company's ability to obtain adequate financing on acceptable terms for further exploration and development programs, acquisitions and opportunities; the ability of the Company to complete the proposed acquisition of Chesser; the completion and timing of the Transaction, the ability of the Company and Chesser to receive, in a timely manner, the necessary approvals to satisfy the conditions to closing of the Transaction; the ability to complete the Transaction on terms contemplated by the Company and Chesser, or at all; uncertainties related to exploration projects such as the Diamba Sud project; fluctuations in currencies and exchange rates; the imposition of capital controls in countries in which the Company operates; governmental and other approvals; recoverability of value added tax and significant delays in the Company's collection process; claims and legal proceedings, including adverse rulings in litigation against the Company; political or social unrest or instability in countries where Fortuna is active; labor relations issues; governmental and regulatory requirements and actions by governmental authorities, including changes in government policy, government ownership requirements, expropriation of property and assets, adverse changes in environmental, tax and

other laws or regulations and the interpretation thereof; environmental matters including obtaining or renewing environmental permits and potential liability claims; the risk of global pandemics, including new variants of the COVID19 virus which may have an adverse affect on the Company's production, workforce, business, operations and financial condition as well as those factors discussed under "Risk Factors" in the Company's Annual Information Form dated March 28, 2023 and filed on SEDAR at www.sedar.com. Although the Company has attempted to identify important factors that could cause actual actions, events or results to differ materially from those described in Forward-looking Statements, there may be other factors that cause actual necessary.

Forward-looking Statements contained herein are based on the assumptions, beliefs, expectations and opinions of management, including but not limited to all required third party contractual, regulatory and governmental approvals will be obtained and maintained for the exploration. development, construction and production of its properties; there being no significant disruptions affecting operations, whether relating to labour, supply, power, damage to equipment or other matter; there being no material and negative impact to the various contractors, suppliers and subcontractors at the Company's mine sites as a result of the Ukrainian - Russian conflict, or otherwise that would impair their ability to provide goods and services; permitting, construction, development, expansion, and production continuing on a basis consistent with the Company's current expectations; that the Transaction will complete as currently contemplated; Minera Cuzcatlan will be successful in the Mexican Legal Proceedings; expected trends and specific assumptions regarding metal prices and currency exchange rates; prices for and availability of fuel, electricity, parts and equipment and other key supplies remaining consistent with current levels; production forecasts meeting expectations; any investigations, claims, and legal, labor and tax proceedings arising in the ordinary course of business will not have a material effect on the results of operations or financial condition of the Company; and the accuracy of the Company's current Mineral Resource and Mineral Reserve estimates and such other assumptions as set out herein. Forward-looking Statements are made as of the date hereof and the Company disclaims any obligation to update any Forward-looking Statements, whether as a result of new information, future events or results or otherwise, except as required by law. There can be no assurance that Forward-looking Statements will prove to be accurate, as actual results and future events could differ materially from those anticipated in such statements. Accordingly, investors should not place undue reliance on Forward-looking Statements.

CAUTIONARY NOTE TO UNITED STATES INVESTORS CONCERNING ESTIMATES OF RESERVES AND RESOURCES

Reserve and resource estimates included in this corporate presentation have been prepared in accordance with National Instrument 43-101 Standards of Disclosure for Mineral Projects ("NI 43-101") and the Canadian Institute of Mining, Metallurgy, and Petroleum Definition Standards on Mineral Resources and Mineral Reserves. NI 43-101 is a rule developed by the Canadian Securities Administrators that establishes standards for public disclosure by a Canadian company of scientific and technical information concerning mineral projects. Unless otherwise indicated, all mineral reserve and mineral resource estimates contained in the technical disclosure have been prepared in accordance with NI 43-101 and the Canadian Institute of Mining, Metallurgy and Petroleum Definition Standards on Mineral Resources and Reserves.

Canadian standards, including NI 43-101, differ significantly from the requirements of the Securities and Exchange Commission, and mineral reserve and resource information included on this website may not be comparable to similar information disclosed by U.S. companies.

TECHNICAL INFORMATION

Eric N. Chapman, P.Geo, M.Sc., Senior Vice-President of Technical Services for the Company, a Qualified Person under National Instrument 43-101 - Standards of Disclosure for Mineral Projects ("NI 43-101"), has reviewed and approved the scientific and technical information contained in this presentation pertaining to the Caylloma, San Jose, Lindero and Yaramoko mines. The Qualified Persons responsible for current mineral reserve and resource estimates are detailed as footnotes under the applicable tables in the appendices to this Presentation. See the Company's Annual Information Form dated March 28, 2023, available at www.sedar.com for further information on the Company's material mineral properties as at December 31, 2022, including information concerning associated OA/OC and data verification matters, the key assumptions, parameters and methods used by the Company to estimate mineral reserves and mineral resources, and for a detailed description of known legal, political, environmental, and other risks that could materially affect the Company's business and the potential development of the Company's mineral reserves and resources. Information regarding construction activities for the Séguéla Mine has been reviewed and approved by Raul Espinoza, F.AusIMM CP, Director of Technical Services for the Company, a qualified person under NI 43-101. Paul Weedon, Senior Vice President of Exploration for the Company, is a Qualified Person as defined by NI 43-101, being a member of the Australian Institute for Geoscientists (Membership #6001) and has reviewed and approved the exploration and scientific information contained in this presentation for Seguela Mine and the Boussoura Project. Mr. Eric Chapman has also reviewed the scientific and technical information from the Scoping Study Report (the "Study") entitled Diamba Sud Project, Senegal, prepared by Chesser and published on March 15, 2022, and amended on October 27, 2022, and December 12, 2022, which is referred to on slide 10 and has confirmed that it is representative of the information from the Study.

FINANCIAL INFORMATION

Dollar amounts expressed in US dollars, unless otherwise indicated. Totals may not add throughout presentation due to rounding.



NON-IFRS FINANCIAL MEASURES

Fortuna's unaudited consolidated financial statements of the Company for the three months ended March 31, 2023 and 2022 (the "Q1 2023 Financial Statements") which are referred to in this corporate presentation have been prepared in accordance with International Financial Reporting Standards ("IRFS"), as issued by the International Accounting Standards board. However, this corporate presentation includes certain financial measures and ratios that are not defined under IFRS and are not disclosed in the Q1 2023 Financial Statements, including but not limited to: adjusted net income, adjusted EBITDA, adjusted EBITDA margin, total net debt, total net debt to EBITDA ratio, cash cost per tonne of processed ore, cash cost per ounce of gold sold, all-in sustaining cash cost per ounce of gold sold, and free cash flow from ongoing operations.

Accordingly, the most directly comparable IFRS financial measures to these aforementioned non-IFRS measures, and the results from the three months ended March 31, 2023, are below:

Non-IFRS Measure (Expressed in \$ millions)	Most Directly Comparable IFRS Measure	Q1 2023 (IFRS Measure)
Free cash flow from ongoing operations	Net cash provided by operating activities	\$41.8
Adjusted EBITDA	Net income	\$11.9
Adjusted net income	Net income	\$11.9
AISC	Cost of Sales	\$135.2

These non-IFRS financial measures and non-IFRS ratios are widely reported in the mining industry as benchmarks for performance and are used by Management to monitor and evaluate the Company's operating performance and ability to generate cash. The Company believes that, in addition to financial measures and ratios prepared in accordance with IFRS, certain investors use these non-IFRS financial measures and ratios to evaluate the Company's performance. However, the measures do not have a standardized meaning under IFRS and may not be comparable to similar financial measures disclosed by other companies. Accordingly, non-IFRS financial measures and non-IFRS ratios should not be considered in isolation or as a substitute for measures and ratios of the Company's performance prepared in accordance with IFRS. The Company has calculated these measures consistently for all periods presented.

To facilitate a better understanding of these measures and ratios as calculated by the Company, descriptions are provided below. In addition, see "non-IFRS Financial Measures" in the Company's management's discussion and analysis for the three months ended March 31, 2023 ("Q1 2023 MD&A"), which section is incorporated by reference in this corporate presentation, for additional information regarding each non-IFRS financial measure and non-IFRS ratio disclosed in this corporate presentation, including an explanation of their composition; an explanation of how such measures and ratios provide useful information to an investor and the additional purposes, if any, for which management of Fortuna uses such measures and ratios; and a qualitative reconciliation of each non-IFRS financial measure to the most directly comparable financial measure that is disclosed in the Company's Q1 2023 Financial Statements. The Q1 2023 Financial Statements and the Q1 2023 MD&A may be accessed on SEDAR at www.sedar.com under the Company's profile. Fortuna Silver Mines Inc.

Please see the description below of non-IFRS ratios not included in the O1 2023 MD&A:

Adjusted EBITDA Margin

Adjusted EBITDA margin is a non-IFRS measure which is calculated as Adjusted EBITDA divided over Sales.

Management believes that Adjusted EBITDA margin provides valuable information as an indicator of the Company's ability to generate operating cash flow to fund working capital needs, service debt obligations and fund capital expenditures. Adjusted EBITDA margin is also a common metric that provides additional information used by investors and analysts for valuation purposes based on an observed or inferred relationship between Adjusted EBITDA margin and market value. Adjusted EBITDA margin is not meant to be a substitute for other subtotals or totals presented in accordance with IFRS measures. but that rather should be evaluated in conjunction with IFRS measures.

The following table presents a reconciliation of Adjusted EBITDA margin from Sales, the most directly comparable IFRS measure, for the three months ended March 31, 2023:

(Expressed in \$ millions except Adjusted EBITDA margin)	
As at	March 31, 2023
Sales	175.7
Adjusted EBITDA	65.3
Adjusted EBITDA margin (Adjusted EBITDA as a percentage of Sales)	37%

ANALYST CONSENSUS FORECASTS

This corporate presentation contains information summarizing consolidated analyst consensus forecasts sourced from S&P Global as of July 13, 2023. This information is intended to provide an "order of magnitude" indication for comparison purposes only, and is not intended to be, and should not be treated as, a forecast, estimate or guidance made, adopted, confirmed or endorsed by Fortuna.

FORTUNA'S STRENGTHS



Growth-oriented asset portfolio in two premier mining regions

We operate productive and efficient mines that generate stakeholder value

Committed to partnering with communities and governments to ensure that our operations are catalysts for sustainable development



Highly experienced leadership driving sustainable growth

Management team with track record of value creation in West Africa and Latin America



Diversified, complementary asset portfolio

Five operating mines

2023E Au Eq¹ guidance² of between 412 and 463 koz



Attractive near-term free cash flow

Fully funded 2023 development and exploration pipeline

Q1 2023 Adjusted Net Income of \$13.2 M, Adjusted EBITDA of \$65.3 M and adjusted EBITDA margin of 37%3,4



Stakeholder focused ESG strategy

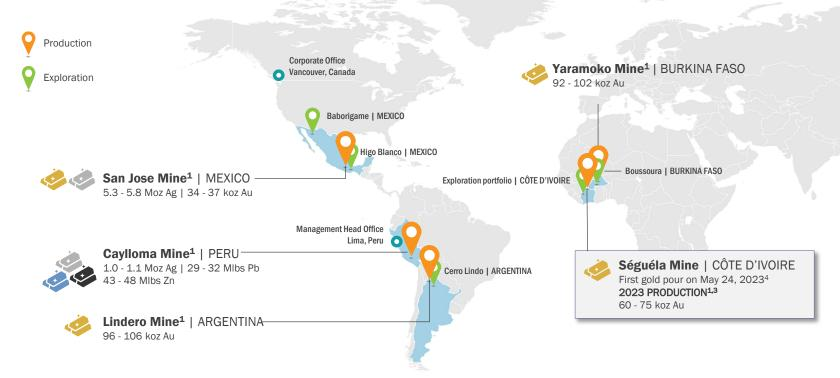
Identified ESG factors with greatest potential to create value for stakeholders

- 1. Au Eq includes gold, silver, lead and zinc and is calculated using the following metal prices: \$1,700/oz Au, \$21/oz Ag, \$2,000/t Pb and \$3,200/t Zn or Au:Ag = 1:81.00, Au:Pb = 1:0.85, Au:Zn = 1:0.53
- 2. Refer to Fortuna news release dated January 17, 2023, "Fortuna reports 2022 full year record production of 401,878 gold equivalent ounces and issues 2023 annual guidance" 3. Refer to company's management's discussion and analysis for the three months ended March 31, 2023

GROWING IN PREMIER MINING JURISDICTIONS



2023E production¹ of 282 to 320 koz Au + 6.3 to 6.9 Moz Ag or 412 to 463 koz Au Eq²

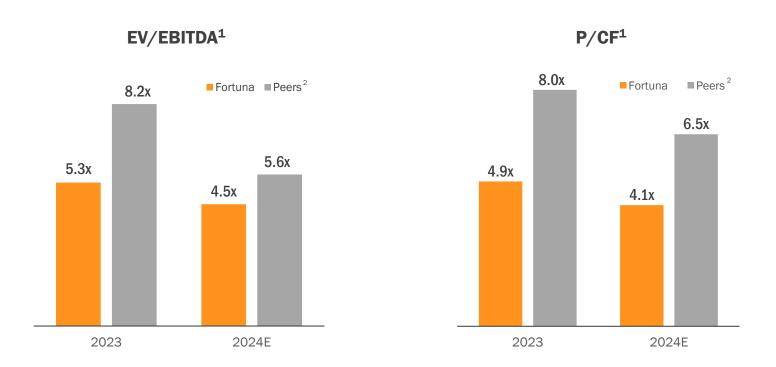


- 1. Refer to Fortuna news release dated January 17, 2023, "Fortuna reports 2022 full year record production of 401,878 gold equivalent ounces and issues 2023 annual guidance"
- 2. Au Eq includes gold, silver, lead and zinc and is calculated using the following metal prices: \$1,700/oz Au, \$21/oz Ag, \$2,000/t Pb and \$3,200/t Zn or Au:Ag = 1:81.00, Au:Pb = 1:0.85, Au:Zn = 1:0.53
- 3. Séguéla's production is based on first gold pour on May 24, 2023. Any material changes to the commissioning schedule may have a material impact on Séguéla's production guidance
- 4. Refer to Fortuna news release dated May 25, 2023, "Fortuna pours first gold at its Séguéla Mine in Côte d'Ivoire"

VALUE UPSIDE RELATIVE TO PEERS²



Recent strategic initiatives position Fortuna well to unlock value for stakeholders



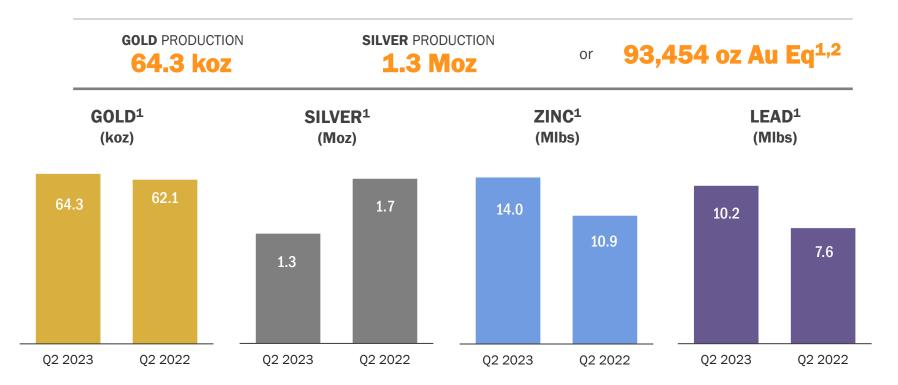
^{1.} Source: S&P Global | Consensus street estimates as of July 13, 2023, after market close; refer to slide 3 | EV: Enterprise Value, EBITDA: Earnings Before Interest, Taxes, Depreciation and Amortization, P: Price and CF: Cash flow

^{2.} Peers: Coeur Mining Inc., Alamos Gold Inc., Dundee Precious Metals Inc., Lundin Gold Inc., SSR Mining Inc., First Majestic Silver Corp., Centerra Gold Inc., Hecla Mining Company, Eldorado Gold Corp., New Gold Inc., Equinox Gold Corp., Wesdome Gold Mines Ltd., Oceana Gold Corp., Perseus Mining Ltd. and Aris Mining Corp.

Q2 2023 CONSOLIDATED PRODUCTION



First gold pour at Séguéla Mine on May 24, 2023



^{1.} Refer to Fortuna news release dated July 12, 2023, "Fortuna reports production of 93,454 gold equivalent ounces for the second guarter of 2023"

^{2.} Au Eq includes gold, silver, lead and zinc and is calculated using the following metal prices: \$1,975/oz Au, \$24.10/oz Ag, \$0.96/t Pb and \$1.23/t Zn or Au:Ag = 1:81.96, Au:Pb = 1:0.93, Au:Zn = 1:0.73

H1 2023 CONSOLIDATED PRODUCTION



2023E gold equivalent production guidance of 412,000 to 463,000 ounces, including lead and zinc by-products¹

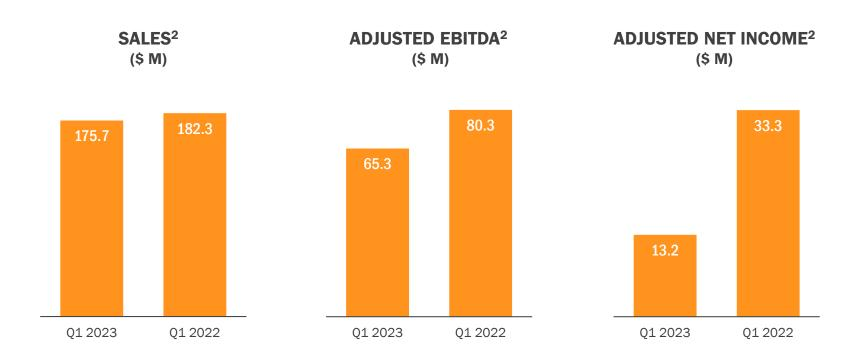


- 1. Refer to Fortuna news release dated January 17, 2023, "Fortuna reports 2022 full year record production of 401,878 gold equivalent ounces and issues 2023 annual guidance"
- 2. Refer to Fortuna news release dated July 12, 2023, "Fortuna reports production of 93,454 gold equivalent ounces for the second quarter of 2023"
- 3. Refer to Fortuna news release dated July 11, 2022, "Fortuna reports solid production of 96,712 gold equivalent ounces for the second quarter of 2022"
- 4. Au Eq was calculated using gold, silver, lead and zinc; consolidated production from in Q2 2023 and Q1 2023. Refer to Fortuna news release dated April 12, 2023, "Fortuna reports production of 94.110 gold equivalent ounces for the first quarter of 2023"

Q1 2023 CONSOLIDATED FINANCIAL HIGHLIGHTS



Adjusted EBITDA margin of 37%¹



^{1.} Refer to company's management's discussion and analysis for the three months ended March 31, 2023

^{2.} Refer to Fortuna news release dated May 15, 2023, "Fortuna reports results for the first quarter of 2023"

^{3.} These are non-IFRS measures | Refer to slide 3 for more information on non-IFRS measures



ACQUISITION HIGHLIGHTS



Fortuna to acquire 100% of fully-paid ordinary shares of Chesser Resources¹

- Purchase price of A\$0.142² per Chesser share which values transaction at approximately A\$89.0 million or CAD\$80.6 million
- Upon completion of acquisition, Fortuna expects to issue 15,545,682 Fortuna Shares to Chesser shareholders, representing approximately 5.1% of the issued and outstanding Fortuna Shares on an undiluted basis
- The Board of Directors of Fortuna has unanimously approved the Transaction. The Board of Directors of Chesser has unanimously approved the Transaction and has recommended that all Chesser shareholders vote in favor
- Acquisition includes the preliminary economic assessment stage Diamba Sud Gold Project in Senegal, one of the new and emerging gold discoveries in the region
- The scoping study on Diamba Sud demonstrated that the project is a conventional open pit and CIL process design and has the potential to generate an attractive posttax NPV5% of US\$218 million and 43% IRR over a 7.5-year mine life³
- Will prioritize exploration to expand the mineral resource before advancing Diamba Sud to development stage⁴
- Great potential: Diamba Sud contains four open pitable high-grade deposits, and multiple targets yet to be tested

advancing Diamba Suc ade deposits, and

- 1. Refer to May 8, 2023, presentation, "Chesser Acquisition" for more information.
- 2. Implied value is based on the CAD\$5.19 VWAP of Fortuna shares on the TSX over the 5 trading days up to and including May 5, 2023, converted to a VWAP of A\$5.73 using a CAD\$ 0.9056 to A\$ FX rate. The implied value will change based on movements in the Fortuna share price and FX.
- 3. Assuming US\$1,600/oz gold price. Please refer to the Scoping Study Report entitled "Diamba Sud Project, Senegal, prepared by Chesser Resources Limited and published on March 15, 2022, and subsequently amended on October 27, 2022, and December 12, 2022.
- 4. The resource referred to was prepared in accordance with the requirements of the JORC Code and does not comply with or fulfill the CIM Definition Standards on Mineral Resources and Mineral Reserves as required by NI 43-101, and may vary significantly from actual amounts, grade, and quality of minerals recovered from the property. A qualified person has not done sufficient work to classify the historical estimates as current mineral resources or current Mineral Reserves and Fortuna is not treating the historical estimate as current mineral resources.



DIAMBA SUD GOLD PROJECT, SENEGAL

Located in a mining-friendly, prospective jurisdiction

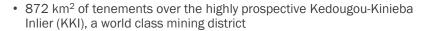


- Mining-friendly jurisdiction with several large-scale gold mines in the country
- Well established Mining Code
- Sealed highway access, 680 km from Dakar, a well-serviced major regional center and port
- Low regional security risk
- Chesser Scoping Study highlighted technically simple, open pit mining concept across several pits, with conventional 2 Mtpa gravity/CIL plant design



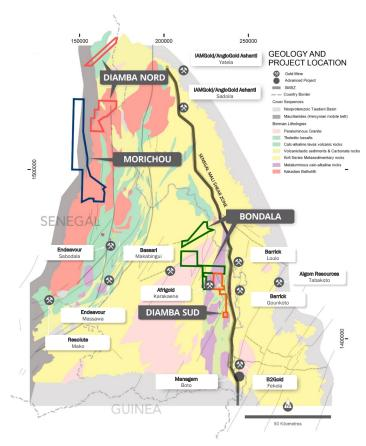
DIAMBA SUD GOLD PROJECT, SENEGAL

Prospective geology¹



- Diamba Sud associated with fertile splays off the Senegal-Mali Shear Zone (SMSZ)
- · Structurally complex, highlighting regional prospectivity
- Geological setting similar to Gounkoto and Fekola Gold mines
- Four shallow gold deposits identified to date, well developed oxide supergene signature
- Hosted in the same structural corridor (the SMSZ) as Barrick's Loulo Complex and Gounkoto mine, B2 Gold's Fekola mine, and Managem's Boto Complex



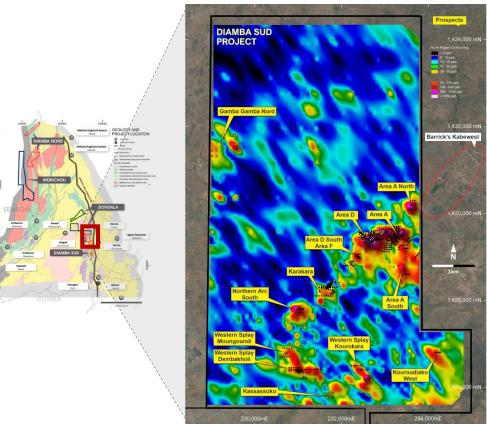


DIAMBA SUD GOLD PROJECT, SENEGAL

Exploration potential: Wider regional package yet to be tested

- Diamba Sud: Extensive mineralized system part of larger 15 x 15 km gold anomaly
- Multiple gold discoveries to date:
 - Resources defined at Area D, Area A, Karakara, and Bougouda
 - 3 new mineralized targets identified:
 - Kassassoko mineralized granite over ~300m
 - Gamba Gamba Nord 275m strike length
 - Western Splay multiple shallow hits over 200m
- Numerous additional anomalies to be tested
- Strong geophysical and geochemical characteristics
- Barrick discovery at Kabewest immediately east of the Diamba Sud boundary and Afrigolds Karakaene Project immediately west of Diamba Sud highlights extensive regional potential
- Reconnaissance exploration only over Bondala tenement (~15 km SW of Diamba Sud), contiguous along strike to Oriole/Managem's Fare Project





ASSET PORTFOLIO



2023 exploration program of \$25.7 million



^{1.} Refer to Fortuna news release dated January 17, 2023, "Fortuna reports 2022 full year record production of 401,878 gold equivalent ounces and issues 2023 annual guidance"

First gold sales planned for July 2023¹

- Q2 2023 gold production of 4,023 ounces during initial ramp up in the quarter¹
- Grade control drilling yielded an increase in estimated in-situ tonnes of 2%, gold grade of 13%, and an overall increase in contained gold ounces of 15% compared to resource model¹
- Process plant throughput reached nameplate capacity of 154 t/hr at end of Q2¹
- Average gold recovery during ramp up was 89.6%, with design recovery of 94.5% expected to be achieved in Q3 2023¹
- Expected to achieve nominal rate of production during Q3 2023²
- 2023E capital investments of \$22.7 million⁴
 - √ \$18.8 million for sustaining capital expenditures
 - \$10.0 million for mine development
 - \$2.8 million for tailings storage facility life
 - \$1.7 million for Sunbird deposit infill drilling
 - √ \$12.2 million for Brownfields exploration

220	F	0)	R	Т	-	ι	J	1	V	1	4
THE REAL PROPERTY.	SI	LV	E	R	М	I	N	E	S	1	N	c.

Reserves: 12.1 Mt @ 2.80 g/t Au containing 1.1 Moz Au ³			
		2023E ⁴	
	LOM ³	8.6 years	
	Gold Production (koz)	60 - 75	
	AISC (\$/oz Au)4,5	\$880 - 1,080	





- 1. Refer to Fortuna news release dated July 12, 2023, "Fortuna reports production of 93,454 gold equivalent ounces for the second quarter of 2023"
- 2. Refer to Fortuna news release dated May 25, 2023, "Fortuna pours first gold at its Séguéla Mine in Côte d'Ivoire"
- 3. Refer to slide 51 for Mineral Reserves and Mineral Resources
- 4. Refer to Fortuna news release dated January 17, 2023, "Fortuna reports 2022 full year record production of 401.878 gold equivalent ounces and issues 2023 annual guidance"
- 5. This a non-IFRS measure | Refer to slide 3 for more information on non-IFRS measures
- 6. Watch the <u>Séguéla construction video Episode 3</u> | Refer to the <u>Séguéla construction photo gallery</u>











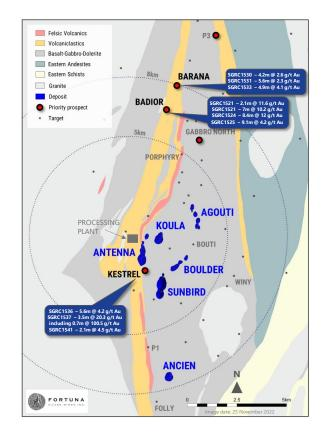




FORTUNA SILVER MINES INC.

Regional exploration: New prospects identified¹

- · Continuing growth:
 - Proven + Probable Reserves = 1,088 koz Au²
 - Measured + Indicated Resources = 523 koz Au^{1,2}
 - Inferred Resources = 610 koz Au^{1,2}
- Highly prospective with a relatively immature exploration profile and a history of new discoveries
- Strong exploration pipeline with >30 highly prospective targets untested with continuous target generation and testing
- Recent high grade prospects (Badior, Kestrel, Barana) to be followed up in Q3 2023
- Deposits are characterized by high grade, coarse gold, quartz vein hosted systems which are supportive of robust economics
- High grade deposits remain open at depth below current pit shells at Koula, Ancien and Sunbird; underground potential yet to be considered



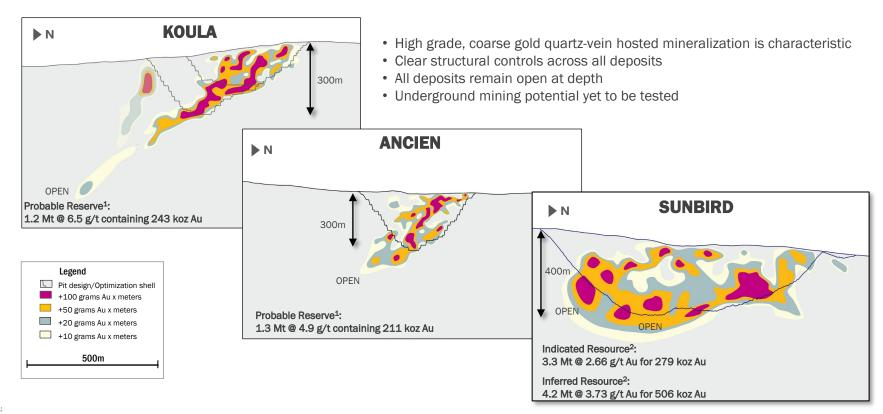
Notes:

2. Refer to slide 51

^{1.} Refer to Fortuna news release dated December 5, 2022, "Fortuna increases Sunbird Resource and identifies new regional prospects at Séguéla, Côte d'Ivoire"



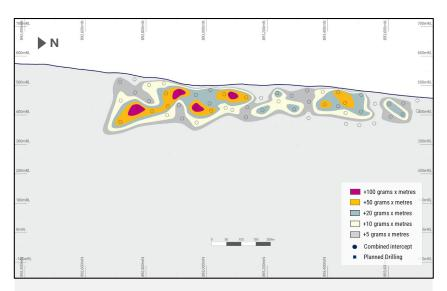
High grade deposits remain open at depth



- 1. Refer to Fortuna news release dated March 17, 2022, "Fortuna reports updated Mineral Reserves and Mineral Resources"
- 2. Refer to Fortuna news release dated December 5, 2022, "Fortuna increases Sunbird Resource and identifies new regional prospects at Seguela, Cote d'Ivoire of 350,000 ounces at 3.16 g/t gold at the Sunbird discovery at Séguéla, Côte d'Ivoire"

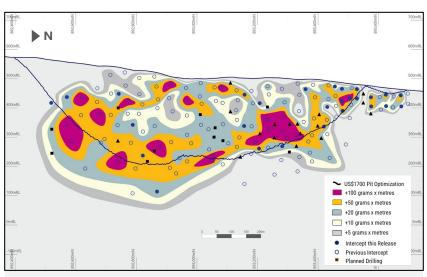


Sunbird Deposit: Continued resource growth



H1 2021 exploration at Sunbird

Initial discovery



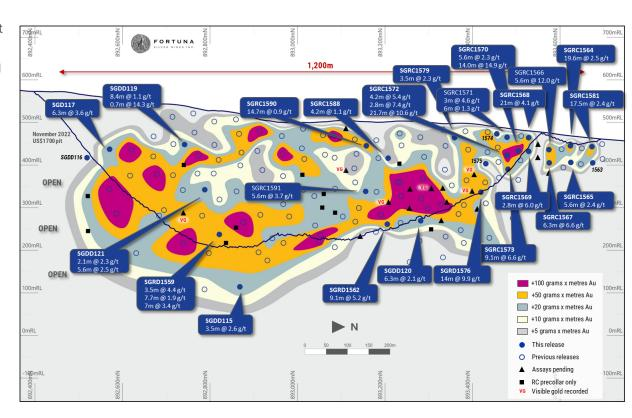
2022 exploration at Sunbird¹

- Indicated Resource: 3.3 Mt @ 2.66 g/t Au for 279 koz Au
- Inferred Resource: 4.2 Mt @ 3.73 g/t Au for 506 koz Au
- Deposit remains open at depth and along strike
- Drilling continuing to expand the mineralized footprint
- Infill drilling confirming high grades



Sunbird Deposit: Continued resource growth¹

- Located approximately 1.5 kilometers southeast of Antenna
- Infill drilling continues to expand the mineralized footprint north beyond the November 2022 pit shell
- November 2022: Indicated Resource:
 3.3 Mt @ 2.66 g/t Au for 279 koz Au²
- November 2022: Inferred Resource:
 4.2 Mt @ 3.73 g/t Au for 506 koz Au²
- Mineralization remains open along strike (>1.2 kilometers) and at depth (>400 meters below surface)
- High grades extend beyond the pit shell underground potential untested



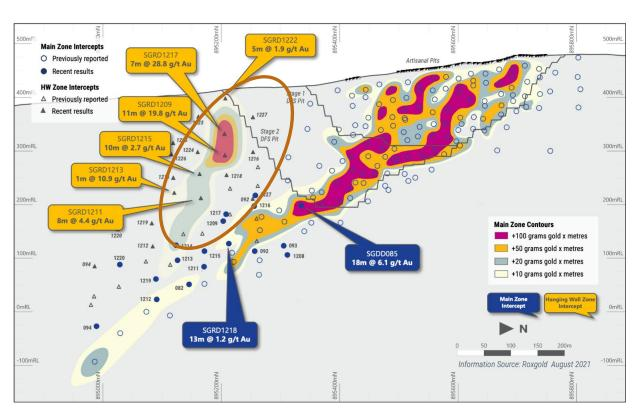
Notoor

^{1.} Sunbird Prospect long-section looking west | Refer to Fortuna news release dated March 13, 2023, "Fortuna reports Sunbird infill drilling results at Séguéla, Côte d'Ivoire"



Koula Deposit: High grade hanging wall lode¹

- Located approximately 1 kilometer northeast of the Antenna pit and 1.2 kilometers north from the Sunbird deposit
- Hosted in the same geological corridor as the high grade Sunbird and Ancien deposits
- High grade intersections in new hanging wall lode not included in the definitive feasibility study
- Underground potential untested 2022 work deferred due to Sunbird success



28

LINDERO MINE, ARGENTINA



On-track to meet annual production guidance of 96 to 106 koz Au^{1,2}

- Q2 2023 gold production of 25,456 ounces²
- H1 2023 gold production of 50,714 ounces²
- Q1 2023 AISC of \$1,424/oz Au³
- 2023E capital investments of \$42.7 million¹
 - √ \$30.3 million for sustaining capital expenditures
 - \$17.5 million for leach pad Phase II expansion
 - \$7.6 million for heavy equipment replacement and overhaul
 - \$1.2 million for plant spare parts
 - √ \$12.1 million of capitalized stripping
 - √ \$0.3 million for Brownfields exploration

Reserves: 88.6 Mt @ 0.57 g/t Au containing 1.61 Moz Au ⁴					
2022 20					
LOM ⁴		12 years			
Ore placed on pad (Mt)	5.5 ¹	6.3			
Gold Production (koz)	118.4^{1}	96 - 106			
AISC (\$/oz Au) ^{1,5}	\$1,1426	\$1,430 - \$1,580			



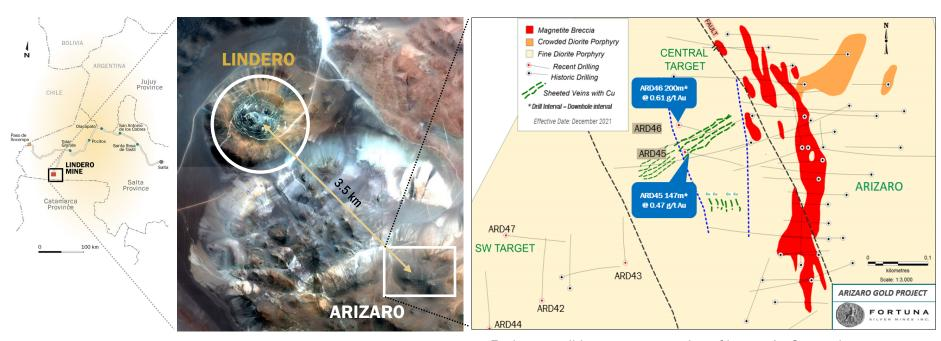


- 1. Refer to Fortuna news release dated January 17, 2023, "Fortuna reports 2022 full year record production of 401,878 gold equivalent ounces and issues 2023 annual guidance"
- 2. Refer to Fortuna news release dated July 12, 2023, "Fortuna reports production of 93,454 gold equivalent ounces for the second quarter of 2023"
- 3. Refer to Fortuna news release dated May 15, 2023, "Fortuna reports results for the first quarter of 2023"
- 4. Refer to slide 52 for Mineral Reserves and Mineral Resources
- 5. This a non-IFRS measure | Refer to slide 3 for more information on non-IFRS measures
- 6. Refer to Fortuna news release dated March 15, 2023, "Fortuna Reports Results for the Fourth Quarter and Full Year 2022"
- 7. Watch the Lindero Mine video

LINDERO MINE, ARGENTINA



Arizaro Project¹: Potential to contribute to Lindero's future production



Explore possible western extension of known Au-Cu porphyry mineralization (red) identified in previous diamond drill holes

SAN JOSE MINE, MEXICO



Q2 2023 production impacted by 15-day illegal blockade¹

- Q2 2023 silver and gold production of 0.96 M and 5,778 ounces¹
- H1 2023 silver and gold production of 2.3 M and 14,009 ounces¹
- Q1 2023 AISC of \$15.51/oz Ag Eq²
- 2023E capital investments of \$18.4 million³
 - √ \$15.1 million for sustaining capital expenditures
 - \$8.4 million for mine development
 - \$1.7 million for underground mine equipment, spare parts and overhauling
 - √ \$3.3 million for Brownfields exploration

Reserves: $3.0 \, \mathrm{Mt} \, @ \, 180 \, \mathrm{g/t} \, \mathrm{Ag} \, \& \, 1.17 \, \mathrm{g/t} \, \mathrm{Au}$ containing $17.3 \, \mathrm{Moz} \, \mathrm{Ag} \, \& \, 113 \, \mathrm{koz} \, \mathrm{Au}^4$

	2022	2023E ³
LOM ⁴		2.5 years
Tonnes milled (000)	1.03 ³	1.03
Average milled (tpd)	$2,925^3$	3,000
Silver production (Moz)	5.76 ³	5.3 - 5.8
Gold production (koz)	34.12 ³	34 - 37
AISC (\$/oz Ag Eq) ^{5,6}	\$15.11 ⁵	\$14.7 - \$16.2





Notes

- 1. Refer to Fortuna news release dated July 12, 2023, "Fortuna reports production of 93,454 gold equivalent ounces for the second quarter of 2023"
- 2. Refer to Fortuna news release dated May 15, 2023, "Fortuna reports results for the first quarter of 2023"
- 3. Refer to Fortuna news release dated January 17, 2023, "Fortuna reports 2022 full year record production of 401,878 gold equivalent ounces and issues 2023 annual guidance"
- 4. Refer to slide 53 for Mineral Reserves and Mineral Resources
- 5. Refer to Fortuna news release dated March 15, 2023, "Fortuna Reports Results for the Fourth Quarter and Full Year 2022"
- 6. This a non-IFRS measure | Refer to slide 3 for more information on non-IFRS measures

7. Watch the San Jose Mine video

SAN JOSE MINE, MEXICO



Potential for discovery and expansion

San Jose Mine

- · Explore the shallow and deep continuations of the high-grade Trinidad mineralized system to the north and south
- · Test potential for additional resources in the sub-parallel Victoria mineralized zone (VMZ)



San Jose East

Grassroots fieldwork to define potential of epithermal veins



San Jeronimo Taviche – Higo Blanco¹

- Exploration of a 15-kilometer long, NW-trending mineralized corridor containing surface Au-Ag mineralization associated with rhyolite domes
- · Historic mining at San Jeronimo Taviche (northwest end)
- Mineralized epithermal veins/mantos at Higo Blanco (southeast end)



La Chigalla

Grassroots fieldwork to evaluate intrusive body with widespread, strong acid sulfate, and argillic alteration between two regional structures



Güilá

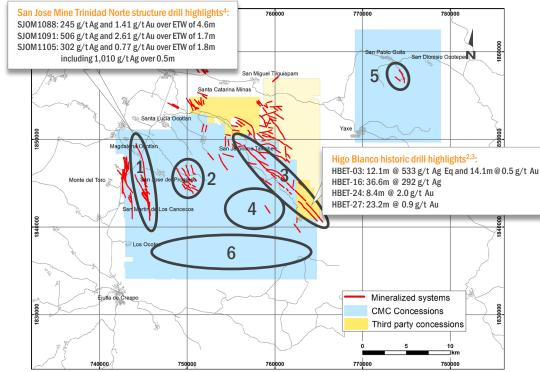
· Ag-dominant epithermal veins, 1,700 meters combined strike length, never drilled



Far South

Follow-up stream sediment Au anomalies

- 1. Under option agreement; refer to news releases of Gold79 Mines Inc. (formerly Aura Resources Inc.) dated January 18, June 16 and July 19, 2010 for historic drill results for Higo Blanco
- 2. The drilling results contained above are based on prior data prepared by previous owners. The Company has not yet completed the work necessary to verify the drilling results, and therefore the results should not be relied upon
- 3. Map drawn by Compañia Minera Cuzcatlan S.A. de C.V., Fortuna's Mexican subsidiary in January 2021 | Map Datum NAD27, UTM zone 14N
- 4. For full details of the 25,064-meter drill program refer to Fortuna news release dated December 9, 2021, "Fortuna drills 16.5 g/t gold over 6.3 meters at Séguéla and provides exploration update" | Refer to Slide 46



YARAMOKO MINE, BURKINA FASO



On-track to meet upper end of annual guidance range of 92 to 102 koz Au^{1,2}

- Q2 2023 gold production of 29,002 ounces²
- H1 2023 gold production of 55,439 ounces²
- Q1 2023 AISC of \$1,509/oz Au³
- 2023E capital investments of \$40.8 million, including¹:
 - √ \$37.4 million for sustaining capital expenditures
 - \$30.8 million for mine development
 - \$2.5 million for ventilation infrastructure extension
 - \$1.3 million for 109 open pit preparation
 - \$0.5 million for QV prime equipment
 - √ \$3.3 million for Brownfields exploration

Reserves: 1.4 Mt @ 5.80 g/t Au containing 263,000 oz Au ^{4,5}				
	2022	2023E ¹		
LOM ⁴		3 years		
Tonnes milled (000)	547 ¹	526		
Average milled (tpd)	1,523 ¹	1,500		
Gold production (koz)	106.1 ¹	92 - 102		
AISC (\$/oz Au) ^{6,7}	\$1,529 ⁷	\$1,550 - \$1,710		





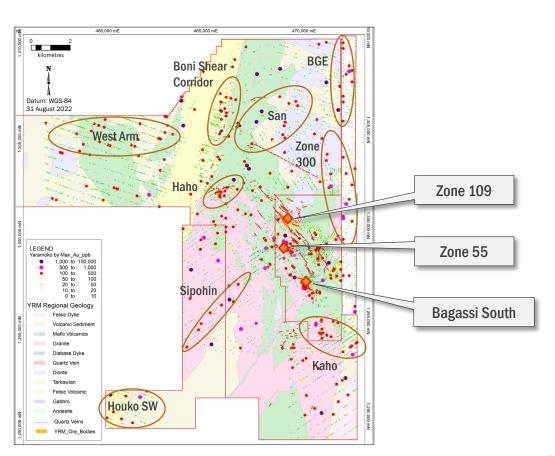
- 1. Refer to Fortuna news release dated January 17, 2023, "Fortuna reports 2022 full year record production of 401,878 gold equivalent ounces and issues 2023 annual guidance"
- 2. Refer to Fortuna news release dated July 12, 2023, "Fortuna reports production of 93.454 gold equivalent ounces for the second quarter of 2023"
- 3. Refer to Fortuna news release dated May 15, 2023, "Fortuna reports results for the first quarter of 2023"
- 4. Refer to slide 54 for Mineral Reserves and Mineral Resources
- 5. Refer to Fortuna news release dated January 27, 2023, "Fortuna reports on Yaramoko´s updated reserves and resources evaluation work and its Brownfields exploration program"
- 6. This a non-IFRS measure | Refer to slide 3 for more information on non-IFRS measures
- 7. Refer to Fortuna news release dated March 15, 2023, "Fortuna Reports Results for the Fourth Quarter and Full Year 2022"
- 8. Watch the Yaramoko Mine video

YARAMOKO MINE, BURKINA FASO



Regional exploration

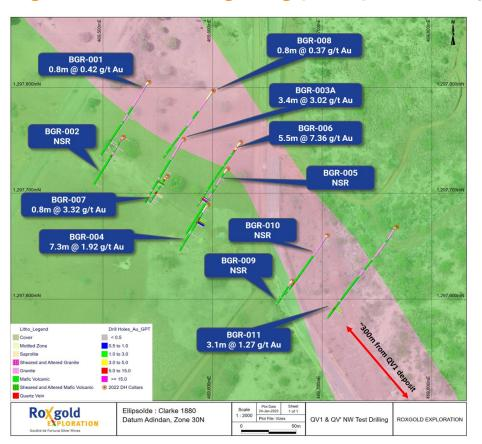
- Centrally located on the productive Hounde Greenstone Belt with multiple deposit styles
- High grade shear-hosted quartz vein style dominant at Yaramoko
- Clear structural control within key corridors
- Numerous geochemical anomalies remain untested across the property, with an active exploration program testing high priority targets
- Gold-in-soil anomalies up to 4 kilometers in strike length still to be drill tested



YARAMOKO MINE, BURKINA FASO



Bagassi South: Scout drilling testing QV and QV Prime strike projections



- 300 to 400 meters along strike of Bagassi South
- Same lithology and minerology as Bagassi South
- Scout RC drilling successfully intersected several zones of mineralization
- · Remains open at depth and along strike
- Further drilling planned for H1 2023

CAYLLOMA MINE, PERU



On-track to meet upper end of annual guidance of 1.0 to 1.1 Moz Ag, 29 to 32 Mlbs Pb, and 43 to 48 Mlbs Zn^{1,2}

- Q1 2023 production of 305,296 oz Ag, 10.2 Mlbs Pb, and 14.0 Mlbs Zn²
- H1 2023 production of 588,362 oz Ag, 19.7 Mlbs Pb, and 27.1 Mlbs Zn²
- Q1 2023 AISC of \$16.88/oz Ag Eq³
- 2023E capital investments of \$23.6 million, including¹:
 - √ \$21.0 million for sustaining capital expenditures
 - \$7.1 million for mine development
 - \$3.9 million for underground water pumping system
 - \$2.7 million for Caylloma Mine substation power grid enhancement
 - \$1.4 million for plant power substation, Phase II
 - \$1.1 million for new paste backfill system, Phase I
 - √ \$2.6 million for Brownfields exploration

Reserves: 3.2 Mt @ 84 g/t Ag, 0.20 g/t Au, 2.53% Pb & 3.70% Zr						
	2022	2023E ¹				
LOM ⁴		6 years				
Tonnes Milled (000)	5461	542				
Average milled (tpd)	1,5391	1,500				
Silver Production (Moz)	1.11	1.0 - 1.1				
Gold Production (koz)	0.81	-				
Lead Production (Mlbs)	34.61	29 - 32				
Zinc Production (Mlbs)	46.21	43- 48				
AISC (\$/oz Ag Eq) ^{5,6}	\$17.976	\$19.0 - 21.0				





Notoc

- 1. Refer to Fortuna news release dated January 17, 2023, "Fortuna reports 2022 full year record production of 401,878 gold equivalent ounces and issues 2023 annual guidance"
- 2. Refer to Fortuna news release dated July 12, 2023, "Fortuna reports production of 93,454 gold equivalent ounces for the second quarter of 2023"
- 3. Refer to Fortuna news release dated May 15, 2023, "Fortuna reports results for the first quarter of 2023"
- 4. Refer to slide 55 for Mineral Reserves and Mineral Resources
- 5. This a non-IFRS measure | Refer to slide 3 for more information on non-IFRS measures
- 6. Refer to Fortuna news release dated March 15, 2023, "Fortuna Reports Results for the Fourth Quarter and Full Year 2022"
- 7. Watch the Caylloma Mine video

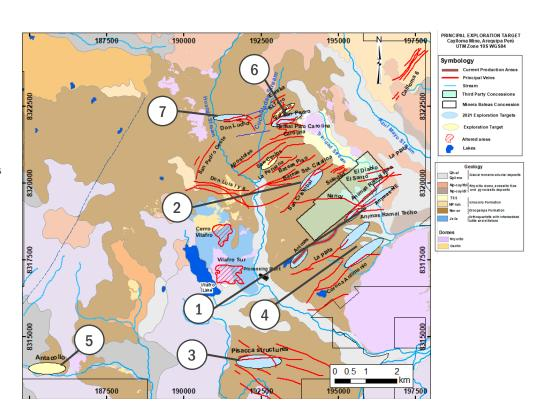
CAYLLOMA MINE, PERU



Long history, bright future

- Animas vein NE and oreshoots 1, 3, and 4
 Expansion of existing resources and current mining
- 2 San Cristóbal vein
 Extension of historic, Ag-dominant resources in epithermal veins
- Pisacca Project
 Maiden drilling of high-level, high sulfidation Au-Ag epithermal veins
- La Plata / Corona Antimonio veins
 Follow-up drilling of Animas-style Ag/Au epithermal veins
- 5 Antacollo
 High-level Au-Ag epithermal veins
- 6 Zona Norte
 Extensions of multiple Ag/Au Inferred resources in epithermal veins
- Huarracco-Cuchilladas

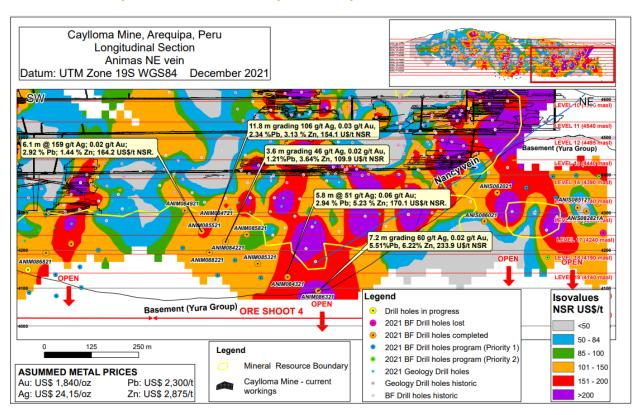
 Multiple Ag-dominant epithermal veins spaced over 1.8 kilometer x strike length up to 800 meters



CAYLLOMA MINE, PERU



Continued exploration success; open at depth



Drill highlights include1:

- ANIM086321: 60 g/t Ag, 5.51% Pb and 6.22% Zn over an estimated true width of 7.2 meters
- ANIM084321: 51 g/t Ag, 2.94% Pb and 5.23% Zn over an estimated true width of 5.8 meters
- ANIM084721: 106 g/t Ag, 2.34% Pb and 3.13% Zn over an estimated true width of 11.8 meters
- ANIM085521: 159 g/t Ag, 2.92% Pb and 1.44% Zn over an estimated true width of 6.1 meters

Note:

GREENFIELDS EXPLORATION IN LATIN AMERICA



Building the base





Baborigame, Mexico

- Gold
- 600 hectares, expandable by 1,500 hectares
- Open-pit targets in vein/ stockwork intersection zones
 - 700 x 900-meter Au-in-soil anomaly inadequately drilled
- Outcropping disseminated Au over 300 x 80 meter inadequately drilled

Higo Blanco, Mexico

- · Silver, gold
- 1,000-hectare land package
- Mapping, sampling, geophysics, drill planning

Cerro Lindo, Argentina

- Gold
- 10,000 hectares, 70 kilometers west of the Lindero Mine
- Multiple high-level, acid sulfate alteration zones never drill tested (2.7 x 2.9 kilometer and 2.5 x 8 kilometer)
- Stratiform clay-alunite lithocaps, associated silicified units hosting hematitie, alunite, jarosite, local vuggy silica

Solitario, Argentina

- Gold
- 8,000-hectare land package
- · Generative exploration

GREENFIELDS EXPLORATION IN WEST AFRICA West African growth potential Mali **Burkina Faso** Yaramoko Mine **Boussoura Project** Boussoura Project¹, Burkina Faso **Exploration Portfolio** Gold 46.000-hectare land package Séguéla Mine · High-grade potential on the Houndé Belt Togo · Primary areas of interest are Fofora and Galgouli, sitting on Côte d'Ivoire +14 kilometers NW-trending corridor with central section remaining untested and under cover **Exploration Portfolio** · Multiple veins identified **Exploration Portfolio, Côte d'Ivoire** Gold · 167,000 hectares in prolific gold district Production Underexplored Birimian greenstone belts associated with several large orogenic-style gold deposits Exploration · Access to infrastructure, existing workforce and extensive exploration completed to date provides

Note

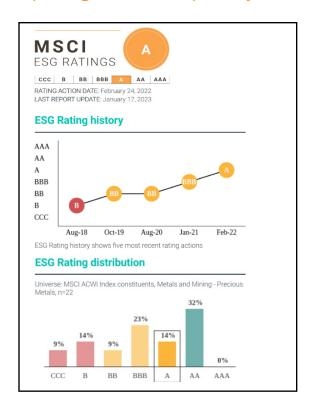
streamlined development potential


Greenstone Belts

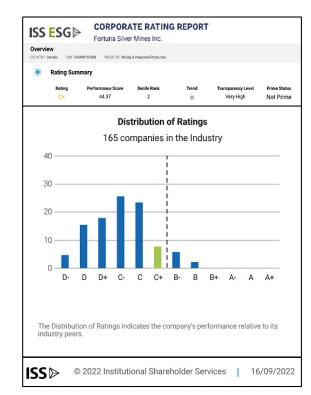
2022 ESG PERFORMANCE



Improving our ESG risk profile year after year and our position as top ESG performer in our industry







Q1 2023 ESG CORPORATE KPIS PERFORMANCE



Prioritized corporate KPIs ¹	Q1 2023	2023 Targets
Fatalities	Ø 0	0
LTIFR ²	Ø 0.56	0.79
Significant spills	Ø 0	0
Energy efficiency ³	Ø 0.20	0.25
Freshwater use intensity ⁴	Ø 0.22	0.28
GHG emissions intensity ⁵	Ø 15.90	21.34
Significant disputes with communities	Ø 0	0
Employees from local communities	Ø 46.8%	45.1%
Women in the labor force	Ø 16.3%	15.5%
Women in management positions	Ø 17.3%	16.4%







Target achieved Close to target Needs improvement

- 1. Unless noted, figures incorporate Lindero, San Jose, Yaramoko, Caylloma, and Séguéla mines, and Fortuna corporate offices
- 2. Lost Time Injury Frequency Rate = (lost time injuries x 1,000,000) / man hours; figures are presented under ICMM LTI definition
- 3. Energy use per tonne of processed ore intensity (GJ/t)
- 4. Volume of freshwater consumed per tonne of processed ore intensity (m3/t)
- 5. Greenhouse gas (GHG) emissions intensity per thousands of tonnes of processed ore (tCO2eq / kt)

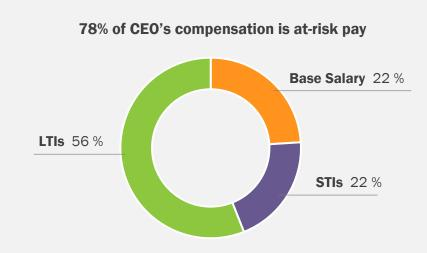


PAY-FOR-PERFORMANCE



CEO's pay-for-performance¹ compensation structure aligned with the long-term interests of shareholders

- ✓ Short-term cash incentives (STI) are aligned to the achievement of annual, pre-defined corporate financial, operational, growth and ESG metrics.
- ✓ Long-term incentives (LTIs) are awarded in the form of equity (RSU²s and PSU³s) which vests over a 3-year period. 50% of the award value is subject to Company performance modifiers.
- ✓ CEO's share ownership guideline requires a minimum ownership of 3 times the annual base salary.
- ✓ CEO is subject to the Incentive Compensation Clawback Policy, which allows for the clawback of incentive compensation paid in excess in the event of downward adjusted financial and operational results.



Notes

- 1. Relates to fiscal 2022
- 2 Restricted Share Unit
- 3. Performance Share Unit

2023 ANNUAL GUIDANCE



412 to 463 koz Au Eq¹; a projected increase of 3% to 15% over 2022 production of 401.9 koz Au Eq²

CONSOLIDATED PRODUCTION¹









AISC^{1,3,4}

Lindero Mine

ARGENTINA

\$1,430 - 1,580

(\$/oz Au)

Yaramoko Mine

BURKINA FASO

\$1,550 - 1,710

(\$/oz Au)

Séguéla Mine⁵

CÔTE D'IVOIRE

\$880 - 1,080

(\$/oz Au)

San Jose Mine

MEXICO

\$14.7 - 16.2

(\$/oz Ag Eq)

Caylloma Mine

PER

\$19.0 - 21.0

(\$/oz Ag Eq)

Notes:

- 1. Refer to Fortuna news release dated January 17, 2023, "Fortuna reports 2022 full year record production of 401.878 gold equivalent ounces and issues 2023 annual guidance"
- 2. Au Eq includes gold, silver, lead and zinc and is calculated using the following metal prices: \$1,802/oz Au, \$21.75/oz Ag, \$2,161/t Pb and \$3,468/t Zn or Au:Ag = 1:82.89, Au:Pb = 1:0.83, Au:Zn = 1:0.52
- 3. Refer to Fortuna news release dated January 18, 2022, "Fortuna reports 2021 full year record production of 305,859 gold equivalent ounces and issues 2022 annual guidance"
- 4. AISC is a non-IFRS financial measure. | For a comparison of AISC for 2021 for the San Jose, Lindero, Yaramoko and Caylloma mines and a detailed description of these measures, refer to the Non-IFRS Measures section of the Fortuna MD&A for the year ended December 31, 2021
- 5. Séguéla's AISC assumes first gold pour in May 2023. Any material changes to the commissioning schedule may have a material impact on Séguéla's cost guidance



CONTACT

CARLOS BACA | Director, Investor Relations

info@fortunasilver.com

fortunasilver.com

NYSE: FSM | TSX: FVI



@fortuna_silver



fortunasilvermines



@fortunasilvermines



CAPITAL STRUCTURE AND OWNERSHIP



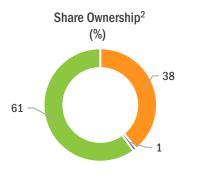
Outstanding shares1	290.3 M
Outstanding shares ¹	290.3 W

NYSE: FSM²

Share price \$3.22 52-week range (Hi - Lo) \$4.56 - 2.05 3-month average volume per day 3.9 M shares Market capitalization \$1.0 B

TSX: FVI²

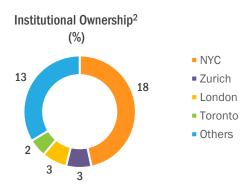
Share price C\$4.42 52-week range (Hi - Lo) C\$5.76 - 2.82 3-month average volume per day 0.7 M shares Market capitalization C\$1.4 B





Insiders

■ Unknown³



Notes:

- 1. Outstanding shares as of March 15, 2023
- 2. Source: FactSet as of March 15, 2023
- 3. Value represents difference between shares held by Institutions and Insiders and shares outstanding | Individual [retail] investors who have not crossed a disclosure threshold | Mutual funds not covered due to non-disclosure laws e.g., Cayman Islands | Institutional investors in US managing less than \$100 million and do not file 13F | Institutional investors outside the US who disregard 13F requirements or manage less than \$100 million

BOARD OF DIRECTORS





DAVID LAING

Board Chair | Independent Director

Mining engineer with 40 years of experience in the industry. David is an independent mining consultant. He was formerly the COO of both Equinox Gold and True Gold Mining. He was also COO and Executive VP, Quintana Resources Capital, a base metals streaming company. David was also one of the original executives of Endeavour Mining.

Chair of the Sustainability Committee and a Member of the Compensation Committee



JORGE A. GANOZA
President, CEO and Director

Co-founder of Fortuna. Peruvian geological engineer with over 25 years of experience in mineral exploration, mining and business development throughout Latin America. Has led Fortuna's growth and acquisitions since inception. Jorge served as director of Ferreycorp from March 2017 to July 2020.



DAVID FARRELL

Independent Director

A Corporate Director, with over 25 years of corporate and mining experience. Negotiated, structured and closed more than \$25 billion worth of M&A and structured financing transactions for natural resource companies. Previously, President of Davisa Consulting, a private consulting firm working with global mining companies.

Chair of the Compensation Committee, Chair of the Corporate Governance and Nominating Committees and Member of the Audit Committee



KYLIE DICKSON

Independent Director

Executive with over 14 years of experience in the mining industry. Kylie has worked with companies at various stages of the mining lifecycle including playing a key role in multiple financings and M&A. Kylie was most recently the VP, Business Development at Equinox Gold.

Chair of the Audit Committee and Member of the Corporate Governance and Nominating Committee



MARIO SZOTLENDER

Director

Co-founder of Fortuna. Financier, businessman and Director of Atico Mining, Endeavour Silver, and Radius Gold.

Member of the Sustainability Committee



KATE HARCOURT Independent Director

Sustainability professional with over 30 years of experience, principally in the mining industry. Kate has worked with a number of mining companies and as a consultant for International Finance Corp.

Member of the Sustainability Committee



ALFREDO SILLAU

Independent Director

Managing Partner, CEO and Director of Faro Capital, an investment management firm that manages private equity and real estate funds.

Member of the Audit and Compensation Committees



SALMA SEETAROO

Independent Director

Executive with over 16 years' experience working on debt, equity and special situations investments in Africa. Co-founder and CEO of Cashew Coast, an integrated cashew business located in Côte d'Ivoire. Director of GoviEx Uranium Inc., a Canadian TSX.V listed company.

Member of the Sustainability, and Corporate Governance and Nominating Committees

EXECUTIVE LEADERSHIP TEAM





JORGE A. GANOZA
President, CEO and Director

Co-founder of Fortuna. Peruvian geological engineer with over 25 years of experience in mineral exploration, mining and business development throughout Latin America. Has led Fortuna's growth and acquisitions since inception. Jorge served as director of Ferreycorp from March 2017 to July 2020.



LINDA DESAULNIERS

Corporate Counsel and Chief Compliance Officer

Over 20 years of legal experience in private practice acting for a broad range of Canadian and foreign public companies, primarily in the mining industry; specializing in corporate finance, corporate and commercial law.



LUIS D. GANOZA
Chief Financial Officer

Over 16 years of experience in the operations and financial management of public mining companies. Luis also serves as Chairman of the Board of Atico Mining.



CESAR VELASCO

Chief Operating Officer – Latin America

A skilled executive with 23 years of global experience in the mining and manufacturing industry, Cesar has been with Fortuna since 2018 and was the designated leader for the Fortuna-Roxgold integration.



DAVID WHITTLE

Chief Operating Officer - West Africa

David joined Fortuna in July 2021 and held the position of Vice President Operations – West Africa until September 2022. He has over 30 years of mining operations experience across several commodities and locations around the world. David has been responsible since 2019 for the operational performance of the Yaramoko Mine in Burkina Faso and has implemented strategies to lower costs and improve efficiency.



PAUL WEEDON

Senior Vice President, Exploration

Over 30 years of international mining industry experience in exploration, development and production in Africa and Australia spanning junior to major mining companies.



ERIC CHAPMAN

Senior Vice President, Technical Services

A geologist with over 20 years of experience who has provided technical guidance to Fortuna since 2011. Previously Eric was a Senior Consultant to Snowden Mining Industry Consultants working on a variety of mine and exploration projects in Africa and the Americas.



JULIEN BAUDRAND

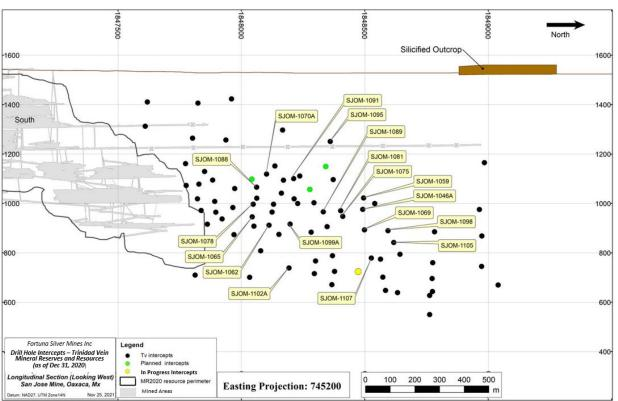
Senior Vice President, Sustainability

More than 15 years of experience in social and environmental management in the mining industry in Africa and he spent his first 10 years in the public sector or in consulting.

SAN JOSE MINE



Continuity of high-grade mineralization in the Trinidad Norte structure



Drill highlights include1:

- SJOM1088: 245 g/t Ag and 1.41 g/t Au over an estimated true width of 4.6 meters
- SJOM1091: 506 g/t Ag and 2.61 g/t Au over an estimated true width of 1.7 meters
- SJOM1105: 302 g/t Ag and 0.77 g/t Au over an estimated true width of 1.8 meters including 1,010 g/t Ag over 0.5 meters

SÉGUÉLA MINE, CÔTE D'IVOIRE

Mineral Reserves and Mineral Resources



			Contained Metai
Classification	Tonnes (000)	Au (g/t)	Au (koz)
Proven & Probable Reserves	12,100	2.80	1,088
Measured & Indicated Resources	7,071	2.30	523
Inferred Resources	5,708	3.33	610

Mineral Reserve and Mineral Resource estimates prepared in accordance with NI 43 - 101:

- 1. Mineral Reserves and Mineral Resources are as defined by the 2014 CIM Definition Standards for Mineral Resources and Mineral Reserves
- 2. Mineral Resources are exclusive of Mineral Reserves
- 3. Mineral Resources that are not Mineral Reserves do not have demonstrated economic viability
- 4. Factors that could materially affect the reported Mineral Resources or Mineral Reserves include; changes in metal price and exchange rate assumptions; changes in local interpretations of mineralization; changes to assumed metallurgical recoveries, mining dilution and recovery; and assumptions as to the continued ability to access the site, retain mineral and surface rights titles, maintain environmental and other regulatory permits, and maintain the social license to operate

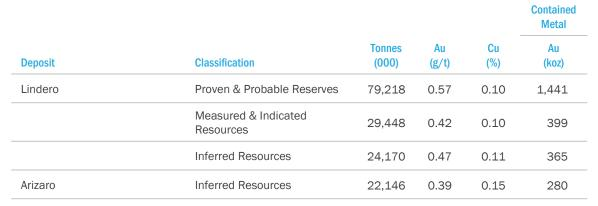
Contained Motel

- 5. Mineral Resources and Reserves for the Séguéla Mine are estimated and reported as of March 31, 2021 with the exception of the Sunbird deposit which is estimated and reported as of November 21, 2022
- 6. Mineral Reserves for Séguéla are reported constrained within optimized pit shells at an incremental cut-off grade of 0.54 g/t Au for Antenna, 0.55 g/t Au for Agouti, 0.55 g/t Au for Boulder, 0.56 g/t Au for Koula and 0.56 g/t Au for Ancien deposits based on an assumed gold price of \$1.500/oz, metallurgical recovery rate of 94.5%, mining cost of \$2.87/t for Antenna, \$2.74/t for Agouti, \$2.81/t for Boulder, \$2.85/t for Koula and \$2.93/t for Ancien, processing and G&A costs of \$21.64/t, mining owner cost of \$1.30/t, refining cost of \$2.60/oz and royalty rate of 6%. The Mineral Reserves pit design were completed based on overall slope angle recommendations of between 37° and 57° for Antenna, Koula and Agouti deposits from oxide to fresh weathering profiles, between 34° and 56° for Ancien deposit from oxide to fresh weathering profiles and 37° and 60° for Boulder deposit from oxide to fresh weathering profiles. The Mineral Reserves are reported in situ with modifying factors of 15% mining dilution and 90% mining recovery applied. Mineral Resources for Séguéla are reported in situ at a cut-off grade of 0.3 g/t Au for Antenna, 0.45 g/t Au for Sunbird and 0.5 g/t Au for the other satellite deposits, based on an assumed gold price of \$1,700/oz and constrained within preliminary pit shells. The Séguéla Mine is subject to a 10% carried interest held by the State of Cote d'Iyoire.
- 7. Matthew Cobb (MAIG #5486) is the Qualified Person responsible for Mineral Resources, being an employee of Roxgold Inc. (a wholly-owned subsidiary of Fortuna). Shane McLeay (FAUSIMM #222752) is the Qualified Person responsible for Mineral Reserves, being an employee of Entech Pty Ltd.
- 8. Totals may not add due to rounding procedures



LINDERO MINE, ARGENTINA

Mineral Reserves and Mineral Resources



- 1. Mineral Reserves and Mineral Resources are as defined by the 2014 CIM Definition Standards for Mineral Resources and Mineral Reserves
- 2. Mineral Resources are exclusive of Mineral Reserves
- 3. Mineral Resources that are not Mineral Reserves do not have demonstrated economic viability
- 4. Factors that could materially affect the reported Mineral Resources or Mineral Reserves include; changes in metal price and exchange rate assumptions; changes in local interpretations of mineralization; changes to assumed metallurgical recoveries, mining dilution and recovery; and assumptions as to the continued ability to access the site, retain mineral and surface rights titles, maintain environmental and other regulatory permits, and maintain the social license to operate
- 5. Lindero Mineral Resources and Reserves are estimated and reported as of August 31, 2022 and reported as of December 31, 2022 taking into account production related depletion as of this date. Arizaro Mineral Resources are estimated and reported as of December 31, 2022.
- 6. Mineral Reserves for the Lindero Mine are reported based on open pit mining within a designed pit shell based on variable gold cut-off grades and gold recoveries by metallurgical type: Met type 1 cut-off 0.27 g/t Au, recovery 75.4%; Met type 2 cut-off 0.26 g/t Au, recovery 78.2%; Met type 3 cut-off 0.26 g/t Au, recovery 78.5%; and Met type 4 cut-off 0.30 g/t Au, recovery 68.5%. Mining recovery is estimated to average 100% and mining dilution 0% having been accounted for during block regularization to 10m x 10m x 8m size. The cut-off grades and pit designs are considered appropriate for long term gold prices of U\$\$1,600/oz, estimated average mining costs of U\$\$1.67/t of material, total processing and G&A costs of U\$\$10.32/t of ore, and refinery costs net of pay factor of U\$\$8.52/oz Au. Reported Proven Reserves include 7.9 Mt averaging 0.48 g/t Au of stockpiled material. Mineral Resources for Lindero are reported within a conceptual pit shell above a 0.23 g/t Au cut-off grade based on the same parameters used for Mineral Reserves and a 15% upside in metal prices. Mineral Resources for Arizaro are reported within a conceptual pit shell above a 0.25 g/t Au cut-off grade using the same gold price and costs as Lindero with an additional U\$\$0.52/t of ore to account for haulage costs between the deposit and plant. A slope angle of 47° was used for defining the pit
- 7. Eric Chapman, P. Geo. (EGBC #36328) is the Qualified Person for resources and Raul Espinoza (FAUSIMM (CP) #309581) is the Qualified Person for reserves, both being employees of Fortuna Silver Mines Inc.
- 8. Totals may not add due to rounding procedures





SAN JOSE MINE, MEXICO

Mineral Reserves and Mineral Resources



				0011101111	
Classification	Tonnes (000)	Ag (g/t)	Au (g/t)	Ag (Moz)	Au (koz)
Proven & Probable Reserves	2,140	172	1.16	11.8	80
Measured & Indicated Resources	911	109	0.72	3.2	21
Inferred Resources	2,524	118	0.83	9.6	67

Contained Metal

- 1. Mineral Reserves and Mineral Resources are as defined by the 2014 CIM Definition Standards for Mineral Resources and Mineral Reserves
- Mineral Resources are exclusive of Mineral Reserves
- 3. Mineral Resources that are not Mineral Reserves do not have demonstrated economic viability
- 4. Factors that could materially affect the reported Mineral Resources or Mineral Reserves include; changes in metal price and exchange rate assumptions; changes in local interpretations of mineralization; changes to assumed metallurgical recoveries, mining dilution and recovery; and assumptions as to the continued ability to access the site, retain mineral and surface rights titles, maintain environmental and other regulatory permits, and maintain the social license to operate
- 5. San Jose Mineral Resources and Reserves are reported as of July 31, 2022 and reported as of December 31, 2022 taking into account production related depletion as of this date
- 6. Mineral Reserves for the San Jose Mine are based on underground mining within optimized stope designs using an estimated NSR break-even cut-off grade of US\$68.7/t to US\$74.0/t equivalent to 119-133 g/t Ag Eq based on assumed metal prices of US\$21/oz Ag and US\$1,600/oz Au; estimated metallurgical recovery rates of 91% for Ag and 90% for Au and mining costs of US\$35.37/t cut and fill (C&F) US\$30.00/t sub-level stoping (SLS); processing costs of US\$16.76/t; and other costs including distribution, management, community support and general service costs of US\$21.91/t based on actual operating costs. Average mining recovery is estimated to 92% (C&F) and 93% (SLS) and average mining dilution 11% (C&F) and 17% (SLS). Mineral Resources are reported at a 110 g/t Ag Eq cut-off grade based on the same parameters used for Mineral Reserves and a 15% upside in metal prices
- 7. Eric Chapman, P. Geo. (EGBC #36328) is the Qualified Person for resources and Raul Espinoza (FAUSIMM (CP) #309581) is the Qualified Person for reserves, both being employees of Fortuna Silver Mines Inc.
- 8. Totals may not add due to rounding procedures



YARAMOKO MINE, BURKINA FASO

FORTUNA SILVER MINES INC.

Mineral Reserves and Mineral Resources

			Contained Metal
Classification	Tonnes (000)	Au (g/t)	Au (koz)
Proven & Probable Reserves	1,161	5.89	220
Measured & Indicated Resources	460	6.05	89
Inferred Resources	141	5.51	25

- 1. Mineral Reserves and Mineral Resources are as defined by the 2014 CIM Definition Standards for Mineral Resources and Mineral Reserves
- 2. Mineral Resources are exclusive of Mineral Reserves
- 3. Mineral Resources that are not Mineral Reserves do not have demonstrated economic viability
- 4. Factors that could materially affect the reported Mineral Resources or Mineral Reserves include; changes in metal price and exchange rate assumptions; changes in local interpretations of mineralization; changes to assumed metallurgical recoveries, mining dilution and recovery; and assumptions as to the continued ability to access the site, retain mineral and surface rights titles, maintain environmental and other regulatory permits, and maintain the social license to operate
- 5. Mineral Resources and Reserves for the Yaramoko Gold Mine are estimated and reported as of June 30, 2022 and reported as of December 31, 2022 taking into account production related depletion as of this date
- 6. Mineral Reserves for Yaramoko are reported at a cut-off grade of 1.26 g/t Au for the 55 Zone open pit, 0.74 g/t Au for the 109 Zone open pit, 4.1 g/t Au for 55 Zone and Bagassi South QV underground (SLS), 3.1 g/t Au for Bagassi South QV (Shrinkage) based on an assumed gold price of US\$1,600/oz, metallurgical recovery rates of 98.0%, 55 Zone and Bagassi South QV underground mining costs of US\$135/t, processing cost of US\$3.1/t and G&A costs of US\$28/t, Bagassi South QVP underground mining cost of US\$1.15/t, and processing cost of US\$3.0/t, surface mining cost of US\$3.49/t, processing cost of US\$2.7/t and G&A costs of US\$25/t for the 55 Zone, surface mining cost of US\$3.66/t and processing cost of US\$27/t for the 109 Zone. Underground average mining recovery is estimated at 86% (SLS) and 90% (Shrinkage) for Bagassi South, 92% (SLS) for 55 Zone stopes and 100% for sill drifts. A mining dilution factor of 10% has been applied for sill drifts, 0.6m and 0.4m dilution skin has been applied for SLS and shrinkage mining respectively. Surface mining recovery is estimated to average 100% and mining dilution 0% having been accounted for during block regularization to 5m x 5m x 5m size within an optimized pit shell and only Proven and Probable categories reported within the final pit designs. Yaramoko Mineral Resources are reported in situ at a gold grade cut-off grade of 0.9 g/t Au for the 55 Zone open pit, 0.5 g/t Au for the 109 Zone open pit, and 2.9 g/t Au for underground (55 Zone and Bagassi South), based on an assumed gold price of US\$1,700/oz and the same costs, metallurgical recovery and constrained within an optimized pit shell. The Yaramoko Mine is subject to a 10% carried interest held by the State of Burkina Faso
- 7. Matthew Cobb, (MAIG #5486) is the Qualified Person responsible for Mineral Resources being an employee of Roxgold Inc. (a wholly-owned subsidiary of Fortuna), Raul Espinoza (FAUSIMM (CP) #309581) is the Qualified Person responsible for Mineral Reserves, being an employee of Fortuna
- 8. Totals may not add due to rounding procedures



CAYLLOMA MINE, PERU





Mineral Reserves and Mineral Resources

Classification	Tonnes (000)	Ag (g/t)	Au (g/t)	Pb (%)	Zn (%)	Contained Metal	
						Ag (Moz)	Au (koz)
Proven & Probable Reserves	3,198	81	0.15	2.66	3.88	8.3	15.4
Measured & Indicated Resources	2,839	80	0.24	1.64	3.08	7.3	21.6
Inferred Resources	5,003	105	0.45	2.23	3.42	16.9	72.3

- 1. Mineral Reserves and Mineral Resources are as defined by the 2014 CIM Definition Standards for Mineral Resources and Mineral Reserves
- 2. Mineral Resources are exclusive of Mineral Reserves
- 3. Mineral Resources that are not Mineral Reserves do not have demonstrated economic viability
- 4. Factors that could materially affect the reported Mineral Resources or Mineral Reserves include; changes in metal price and exchange rate assumptions; changes in local interpretations of mineralization; changes to assumed metallurgical recoveries, mining dilution and recovery; and assumptions as to the continued ability to access the site, retain mineral and surface rights titles, maintain environmental and other regulatory permits, and maintain the social license to operate
- 5. Caylloma Mineral Resources and Reserves are estimated as of June 30, 2022 and reported as of December 31, 2022 taking into account production related depletion as of this date
- 6. Mineral Reserves for the Caylloma Mine are reported above NSR breakeven cut-off values based on underground mining methods including; mechanized (breasting) at U\$\$86.60/t; mechanized (uppers) at U\$\$77.33/t; semi-mechanized at U\$\$90.19/t; and a conventional method at U\$\$155.09/t; using assumed metal prices of U\$\$21/oz Ag, U\$\$1,600/oz Au, U\$\$2,100/t Pb and U\$\$2,600/t Zn; metallurgical recovery rates of 82% for Ag, 45% for Au, 88% for Pb and 89% for Zn. Mining, processing and administrative costs used to determine NSR cut-off values were estimated based on actual operating costs incurred from July 2021 through June 2022. Mining recovery is estimated to average 95% with average mining dilution of 12% depending on the mining methodology. Mineral Resources are reported at an NSR cut-off grade of U\$\$65/t for veins classified as wide (Animas, Animas NE, Nancy, San Cristobal) and U\$\$135/t for veins classified as narrow (all other veins) based on the same parameters used for Mineral Reserves, and a 15% upside in metal prices
- 7. Eric Chapman, P. Geo. (EGBC #36328) is the Qualified Person for resources and Raul Espinoza (FAUSIMM (CP) #309581) is the Qualified Person for reserves, both being employees of Fortuna Silver Mines Inc.
- 8. Totals may not add due to rounding procedures



DIAMBA SUD GOLD PROJECT, SENEGAL



Historical Resources¹

Area	Tonnes (Mt)	Au (g/t)	Contained Metal Au (koz)				
Mineral Resources – Indicated (JORC)							
Area D	4.3	2.1	286				
Area A	4.9	1.7	271				
Karakara	0.8	2.6	68				
Bougouda	-	-	-				
Total	10.0	1.9	625				
Mineral Resources - Inferred (JORC)							
Area D	2.6	1.2	100				
Area A	0.9	1.2	35				
Karakara	0.9	1.7	48				
Bougouda	0.3	4.7	52				
Total	4.7	1.5	235				

- Four shallow gold resources defined to date:
 - Area D: shallow thick oxide blanket open to the west, NW and at depth
 - Area A: horizontal high-grade lode at ~60m below surface
 - Karakara: high-grade mineralization over 250m along strike
 - Bougouda: high-grade quartz lode over 650m along strike
- · Mineralization remains open at Karakara and Area D
- Additional exploration targets have been identified at Kassassoko, Gamba Gamba Nord and Western Splay

Oblique view 0.5 g/t Au cut off Area A Area D Area D South Au g/t Legend Karakara

Notes

^{1.} This estimate was prepared in accordance with the JORC Code; refer to the Scoping Study Report entitled "Diamba Sud Project, Senegal, prepared by Chesser Resources Limited and published on March 15, 2022 and subsequently amended on October 27, 2022, and <u>December 12, 2022</u>.

^{2.} Please refer to following slide for further detail relating to the historical estimates.

Historical Estimates



Disclosure of the historical estimate in this presentation is derived from the Diamba Sud Scoping Study completed in March 2022 by Chesser and updated in October and December 2022 and has been judged to be relevant and therefore suitable for disclosure, however, should not be relied upon. Mineral Resources were reported within a US\$1,800/oz gold price pit shell and at a cut-off grade of 0.5 g/t Au. In the Company's view, there are no material differences between the Fortuna I 3 confidence categories assigned under the 2012 Australasian Code for Reporting of Exploration Results, Mineral Resources and Ore Reserves prepared by the Australasian Institute of Mining and Metallurgy, Australian Institute of Geoscientists and Minerals Counsel of Australia, as amended (the "JORC Code") and the equivalent confidence categories in the Canadian Institute of Mining 2014 Definition Standards for Mineral Resources and Reserves. NI 43-101, defined below, reporting requirements do not allow for "Inferred Mineral Resources" to be added to other Mineral Resource categories and must be reported separately. The Inferred Resource category estimates above under the JORC Code were reported separately in each instance. There are numerous uncertainties inherent in the historical estimate, which is subject to all of the assumptions, parameters, and methods used to prepare such historical estimates. The historical estimate has been prepared in accordance with the requirements of the Joint Ore Reserves Committee of The Australasian Institute of Mining and Metallurgy, Australian Institute of Geoscientists and Minerals Council of Australia and does not comply with or fulfill the CIM Definition Standards on Mineral Resources and Mineral Reserves, as amended, adopted by the Canadian Institute of Mining, Metallurgy and Petroleum (the "CIM Definition Standards") as required by National Instrument 43-101 -Standards of Disclosure for Mineral Projects of the Canadian Securities Administrators ("NI 43-101"), and may vary significantly from actual amounts, grade, and quality of minerals recovered from the property. There are no other recent estimates or data available to Fortuna as of the date of this presentation, and a detailed study of the current technical data and economic parameters relating to the property, together with the preparation of an updated development plan, is required to be conducted following the completion of the acquisition of Chesser in order to update these historical estimates, as a current mineral resource or mineral reserve. A qualified person has not done sufficient work to classify the historical estimates as current mineral resources or current Mineral Reserves and Fortuna is not treating the historical estimate as current mineral resources. Investors are cautioned not to place undue reliance on the historical estimates contained in this presentation.